

Thursday, February 4, 2010 - 7:05 p.m.

Men's Basketball Contact: Aaron Leavitt Aaron.Leavitt@valpo.edu 219.464.6953 (phone) * 219.464.5762 (fax) 1009 Union Street * Valparaiso, IN * 46383 www.valpoathletics.com

2009-2010 CRUSADER SCHEDULE

DATE	OPPONENT	TIME	RESULT
Nov. 1	Indianapolis!	4 p.m.	L 88-83
Nov. 13	at Ball State	6 p.m.	L 88-78
Nov. 15	at #6/4 North Carolina	3 p.m.	L 88-77
Nov. 19	IU-South Bend	7:05 p.m.	W 78-56
Nov. 22	at #2/2 Michigan State #	11 a.m.	L 90-60
Nov. 27	at Georgia Southern #	6:30 p.m.	W 97-89
Nov. 28	vs. Troy#	2 p.m.	L 80-64
Nov. 29	vs. Arkansas-Fort Smith #	noon	W 86-74
Dec. 5	at #23/20 Butler *	6 p.m.	L 84-67
Dec. 9	at #5/5 Purdue	6 p.m.	L 86-62
Dec. 12	Toledo	2 p.m.	W 81-49
Dec. 19	Concordia (Wis.)	7:05 p.m.	W 83-57
Dec. 22	at IPFW	6 p.m.	L 75-72
Dec. 27	at Akron	1 p.m.	L 77-57
Dec. 31	Milwaukee *	7:05 p.m.	W 55-54
Jan. 2	Green Bay *	7:05 p.m.	L 64-58
Jan. 8	at Detroit *	6 p.m.	L 77-67
Jan. 10	at Wright State *	3 p.m.	L 59-57
Jan. 14	Youngstown State *	7:05 p.m.	W 70-66
Jan. 16	Cleveland State *	1 p.m.	W 78-71
Jan. 21	at UIC *	7 p.m.	W 64-58
Jan. 23	at Loyola *	3 p.m.	W 86-67
Jan. 29	at Milwaukee *	7 p.m.	L 85-82
Jan. 31	at Green Bay *	1 p.m.	W 84-79
Feb. 4	Wright State *	7:05 p.m.	
Feb. 6	Detroit *	1 p.m.	
Feb. 8	UIC *	7:05 p.m.	
Feb. 11	at Cleveland State *	6 p.m.	
Feb. 13	at Youngstown State *	6:05 p.m.	
Feb. 17	Loyola *	7:05 p.m.	
Feb. 20	at Bowling Green	1 p.m.	
Feb. 26	Butler *	8 p.m.	
Mar. 2-9	at Horizon League Championsh	ips	

All times Central.

Home games in bold and played at Athletics-Recreation Center. ! - indicates exhibition game

- at Legends Classic (Campus sites/Statesboro, Ga.) * - indicates Horizon League game

2009-2010 CRUSADER ROSTER

#	Name	Pos.	Ht.	Wt.	Yr.	Hometown/High School [Prev. School]
1	Michael Rogers	G	6'6"	215	Jr.	Kingston, Jamaica/Redemption [N.Y.] Christian
3	Hrvoje Vucic	C	7'1"	220	Fr.	Split, Croatia/Faust Vrancic
4	Cory Johnson	F	6'7"	225	R-Jr.	Duluth, Minn./Duluth East (Iowa State)
5	Cameron Witt	F	6'9"	215	So.	Launceston, Tasmania, Australia/Launceston
10	Brandon McPherson	G	6'1"	210	R-Sr.	Indianapolis, Ind./Lawrence North
11	Nick Shelton	G	5'11"	150	So.	Frankenmuth, Mich./Frankenmuth
14	Howard Little	G	6'3"	205	Jr.	Chicago, Ill./Stoneridge [Calif.] School
15	Erik Buggs	G	5'10"	155	So.	Memphis, Tenn./Mitchell
20	Tommy Kurth	G	6'1"	175	Fr.	Osceola, Ind./Penn
23	Matt Kenney	G	6'3"	205	Fr.	Mooresville, Ind./Mooresville
32	Brandon Wood	G	6'2"	190	R-So.	Kokomo, Ind./Kokomo (Highland C.C./Southern III.)
33	Chris Halvorsen	F	6'8"	190	Fr.	St. Paul, Minn./Henry Sibley
42	Milos Milosevic	F	6'7"	235	So.	Bar, Montenegro/Oakmont [Calif.] H.S. (Yuba College)
45	Ryan Broekhoff	G	6'6"	185	Fr.	Frankston, Victoria, Australia/Australian Institute of Sport
TT	10 1 TT D	A3777111	T 11.0	CO 04	et	TT1 (640 440 B 044 000 TT1)

Head Coach: Homer Drew (William Jewell '66) - 21st season at Valpo (613-410 overall; 344-288 at Valpo) Associate Head Coach: Bryce Drew (Valparaiso '98) - 5th season Assistant Coaches: Luke Gore (Bethel [Tenn.] '01) - 8th season;

Chris Sparks (Valparaiso '00) - 3rd season

Student Assistant: Jake Diebler (Valparaiso '09) - 1st season

Graduate Assistant: Dan Hartfield (Green Bay '09) - 1st season

The Matchup: Valparaiso (11-12, 6-5 Horizon) kicks off a stretch of three home games in a five-day span and five games overall in ten days when the Crusaders host Wright State (14-8, 7-4 Horizon) Thursday night. Valpo, which sits just one game out of second place, plays the two teams currently tied for second place in its next two outings.

Last Time Out: Valparaiso trailed by eight points with 4:36 to play Sunday afternoon in Horizon League action at Green Bay, but outscored the Phoenix 19-6 the rest of the way to claim a big 84-79 win in league play. The win was the Crusaders' first in Green Bay since 1991 and ended Valpo's four-game road trip with a 3-1 record. Johnson scored seven points during the spurt, including a pair of 3-pointers, the second of which gave Valpo the lead for good with 2:09 to play. Five Crusaders finished in double figures on the afternoon, paced by 26 points from Brandon Wood, who scored 21 of his points in the second half. Johnson hit on 8-of-10 from the field for 20 points, while Brandon McPherson chipped in 11 points and a game-high six assists.


Series History: The Crusaders are just 5-9 all-time against the Raiders (3-4 since joining the Horizon League) and lost a heartbreaker in the last meeting. Valpo held a 57-48 lead with 7:09 to play in Dayton, Ohio on Jan. 10, but Wright State scored the game's final 11 points, including a long jumper by Vaughn Duggins with 4.7 seconds to play, to steal a 59-57 victory from the Crusaders. Cory Johnson finished the game with 17 points while also pulling down a team-best nine rebounds. Meanwhile, Michael Rogers connected on four of his six attempts from behind the arc for a season-best 12 points.

Following the Crusaders: Thursday's game, as always, can be heard live on the Valpo Sports Radio Network (WAKE, 1500 AM, Valparaiso; WEFM, 95.9 FM, Michigan City). Veteran broadcaster Todd Ickow returns for his 19th season on play-by-play for the Crusaders, while Valpo alumnus Andy Viano will handle the color commentary. The game can also be seen live online on the Horizon League Network. Links for the VSRN audio and HLN Video, as well as live statistics, can be found at www.valpoathletics.com.

SPORTS MEDIA RELATIONS

Requests to cover home games should be made through Aaron Leavitt, Associate Director of Sports Media Relations, by contacting 219-464-6953. Seating is available courtside at the ARC for working media. Media guides, game notes and statistics from both schools will be available to working media.

During the week, all player and coach interview requests should be directed to Aaron Leavitt. Media planning to attend practice should call ahead to Leavitt to confirm practice time. Game-day interviews prior to the match are not permitted. Coach Drew and requested players, as well as requested visiting personnel, will be available following the game.



Wright State at Valparaiso Thursday, February 4, 2010 - 7:05 p.m.

> Men's Basketball Contact: Aaron Leavitt Aaron.Leavitt@valpo.edu 219.464.6953 (phone) * 219.464.5762 (fax) 1009 Union Street * Valparaiso, IN * 46383 www.valpoathletics.com

HORIZON LEAGUE STANDINGS (as of Feb. 3)

0 .,	- (ao	01 1 00. 0
TEAM	HL	OVR
Butler	11-0	18-4
Detroit	7-4	14-8
Wright State	7-4	14-8
Cleveland State	6-4	10-12
Green Bay	7-5	15-9
Valparaiso	6-5	11-12
Milwaukee	5-6	13-10
Loyola	3-8	12-9
Youngstown State	2-9	8-13
UIC	1-10	5-16

SCHEDULE

Thursday, February 4

*Detroit at Butler, 6 p.m.
*Cleveland State at UIC, 7 p.m.
*Youngstown State at Loyola, 7 p.m.
*Wright State at Valparaiso, 7:05 p.m.

Saturday, February 6 *Detroit at Valparaiso, 1 p.m.

*Cleveland State at Loyola, 3 p.m. *Youngstown State at UIC, 3 p.m. *Milwaukee at Green Bay, 7 p.m. *Wright State at Butler, 7 p.m.

Monday, February 8

Chicago State at Detroit, 6 p.m. *Loyola at Butler, 6 p.m. *UIC at Valparaiso, 7:05 p.m.

Thursday, February 11

*Butler at Youngstown State, 6 p.m.

*Green Bay at Detroit, 6 p.m.

*Milwaukee at Wright State, 6 p.m.

*Valparaiso at Cleveland State, 6 p.m.

A Rare Road Success: For the first time since Jan. 2006, Valparaiso found itself playing four consecutive true road games over the past two weekends. But despite being away from home, the Crusaders excelled, winning three games and coming two seconds away from overtime in the other. It was the first time in Valpo's D-I history it has won three games in a road trip of four or more consecutive true road games, and the first time since Feb. 2003 it won three true road games in a single road trip.

Back Home at the ARC: With five of its final seven league games at home, the Crusaders have a chance to move up the league standings thanks to their homecourt advantage, one of the most pronounced in the Horizon League. Valpo is a stellar 6-1 at the Athletics-Recreation Center this season, improving their mark over the past 17 seasons to 176-38 (.822). In addition, the Crusaders need just one more home win to clinch their 18th consecutive season above .500 at home.

Welcome Back, Offense: The Crusaders' offense had been held in check for much of the first half of league play, but over the last three games, Valpo has exploded on the offensive end of the floor. The Crusaders have scored 82 or more points in each of their last three outings, averaging 84.0 PPG over that stretch, the first time since Dec. 29, 2005-Jan. 7, 2006 (Centenary, Oakland, Longwood) that Valpo has scored 82 or more in three straight regulation games. In this stretch, four players are averaging 12.7 PPG or better for the Crusaders, who are hitting at a 52.1% clip from the floor and 45.9% from 3-point range.

Sharpshooters: While Valpo has been extremely accurate from the floor lately, the Crusaders have hit shots at a good clip all season long. They currently lead the league overall in both field goal percentage (.471) and 3-point percentage (.393) and boast three of the top nine 3-point shooters individually. Valpo is hitting at the same clip from the floor in league-only games, good for third in the league, but far and away leads the league in 3-point percentage in league contests at .413. Most impressively, the Crusaders have five of the top-12 3-point shooters in league-only play.

Crusaders to Take On BG: Valparaiso found out its final non-league opponent of the regular season on Monday, as the Crusaders will face off against Bowling Green on Saturday, Feb. 20 as part of the BracketBusters series. The Crusaders are in their sixth season participating in the BracketBusters series and are 3-2 over the past five years in the event. As part of the BracketBusters contract, Bowling Green will come to Valparaiso for a game at the ARC either during the 2010-2011 or 2011-2012 campaigns.

HORIZON LEAGUE STATISTICS (as of Feb. 3)

OTATIOTIOS (as of re	D. 3)
SCORING	PPG
1. Brandon Wood - Valpo	18.6
2. Norris Cole - CSU	16.6
3. Rahmon Fletcher - UWGB	16.3
4. Gordon Hayward - Butler	16.1
5. Cory Johnson - Valpo	15.7
REBOUNDING	RPG
1. Andy Polka - Loyola	8.9
2. Eli Holman - Detroit	8.7
3. Gordon Hayward - Butler	7.8
4. Randy Berry - UWGB	7.7
5. Jeremy Buttell - UIC	6.8
ASSISTS	APG
1. Spencer Stewart - UIC	5.1
2. Courtney Stanley - Loyola	4.5
3. Bryquis Perine - UWGB	4.2
4. Ricky Franklin - UWM	4.0
5. Woody Payne - Detroit	3.6
FIELD GOAL PCT.	FG%
1. Eli Holman - Detroit	.612
2. Cory Johnson - Valpo	.576
3. Willie Veasley - Butler	.490
4. Xavier Keeling - Detroit	.481
5. Gordon Hayward - Butler	.476
THREE-POINT PCT.	3PT%
1. Geoff McCammon - Loyola	.457
Brandon McPherson - Valpo	.457
3. Seth Evans - UWGB	.443
Jeremy Montgomery - CSU	.443
5. Ryan Broekhoff - Valpo	.426
FREE THROW PCT.	FT%
1. Troy Tabler - WSU	.902
2. Jeremy Montgomery - CSU	.879
3. Robo Kreps - UIC	.851
4. Gordon Hayward - Butler	.822
5 Todd Brown WSII	910


Tri-Captains: Head coach Homer Drew has appointed a trio of Crusaders to serve as captains for the 2009-2010 season. Fifth-year senior Brandon McPherson, redshirt-junior Cory Johnson and junior Howard Little will represent the Crusaders in that capacity this year. For McPherson, it is the fourth straight season he has been tabbed a captain.

Tough Start: With the Crusaders just one win shy of hitting the .500 mark for the first time this year, it's worth noting the struggles Valpo faced early on this season. The Crusaders took on four teams ranked in the nation's top-25 at the time of the game, all on the road, within the first nine games of the season, part of a stretch that saw Valpo play 10 of its first 13 games away from home. In addition, Valpo came into the year with the second-least experienced team in the league (based on Ken Pomeroy's Experience statistic) and features three freshmen and two sophomores within the regular rotation.

HEAD COACH HOMER DREW

Dr. Homer Drew has built a championship legacy at Valpo and developed a program considered by many to be among the best at the NCAA Division I mid-major level. One of the longest-tenured head coaches in the country, the 2009-2010 season marks the seventh season in Drew's second stint at the helm of the Crusader program, and 21st season at Valpo overall.

Drew ranks seventh among active Division I head coaches in career victories with 602 wins; a number which places him 32nd all-time among coaches with at least 10 years of Division I coaching experience. Drew surpassed the 600-win milestone for his career during the 2008-09 campaign with a 71-47 victory over Loyola on Feb. 13, 2009. He also coached his 1,000th game overall as a head coach in Valpo's Horizon League Championship matchup with Wright State last year.



Wright State at Valparaiso Thursday, February 4, 2010 - 7:05 p.m.

Men's Basketball Contact: Aaron Leavitt Aaron.Leavitt@valpo.edu 219.464.6953 (phone) * 219.464.5762 (fax) 1009 Union Street * Valparaiso, IN * 46383 www.valpoathletics.com

CRUSADER ALL-TIME LEADERS POINTS

	NAME	YEARS	POINT
1.	Bryce Drew	1994-98	2,142
2.	Tracy Gipson	1989-93	1,785
3.	Dan Oppland	2002-06	1,780
4.	Lubos Barton	1998-02	1,675
5.	Raitis Grafs	1999-03	1,621
6.	Bruce Lindner	1967-70	1,539
7.	Dick Jones	1965-68	1,520
8.	Harry Bell	1984-88	1,508
9.	David Redmon	1992-95	1,470
10.	Jim Ford	1985-89	1,436
11.	John Wolfenberg	1970-73	1,430
12.	Jeff Simmons	1978-82	1,395
13.	Mike Jones	1986-90	1,378
14.	Milo Stovall	1998-02	1,345
15.	Chuck Kriston	1960-63	1,287
16.	Darryl Ashby	1974-78	1,247
17.	Lance Barker	1991-95	1,196
18.	Scott Anselm	1985-89	1,195
19.	Vern Curtis	1964-67	1,190
20.	Urule Igbavboa	2005-pres.	1,182

REBOUNDS

	NAME	YEARS	BOARD
1.	Chris Ensminger	1992-96	910
2.	Raitis Grafs	1999-03	841
3.	Dan Oppland	2002-06	782
4.	Lubos Barton	1998-02	753
5.	Urule Igbavboa	2005-09	706
6.	Joaquim Gomes	2000-04	704
7.	John Wolfenberg	1970-73	702
8.	Jeff Simmons	1978-82	681
9.	Darryl Ashby	1974-78	662
10.	Harry Bell	1984-88	647
11.	Jim Ford	1985-89	641
12.	Ken Rakow	1964-67	622
13.	Wally Schultz	1970-73	584
14.	Bill Jenkins	1994-98	574
15.	Zoran Viskovic	1996-99	551
16.	Joel Oberman	1971-75	546
	Jon Robisch	1961-64	546
18.	Jim Stueve	1982-86	545
19.	Donald Bielke	1951-53	521
	Max Kipfer	1975-79	521

STEALS

	U 1		
	NAME	YEARS	STEALS
1.	Lubos Barton	1998-02	190
2.	Bryce Drew	1994-98	186
3.	Ali Berdiel	2001-06	176
4.	Scott Anselm	1985-89	174
5.	Milo Stovall	1998-02	165
6.	John McIlvain	1980-84	157
7.	Jamie Sykes	1993-98	150
8.	Raitis Grafs	1999-03	142
9.	Tracy Gipson	1989-93	138
10.	Jake Diebler	2005-pres.	130

Wood Leads the Way: Redshirt sophomore guard Brandon Wood has proven to be among the most prolific scorers the Crusaders have seen in their D-I history, scoring 30 or more points twice already to join Bryce Drew and Dan Oppland as the only players in the last 15 years to score 30 multiple times in a career, including a Valpo D-I record 39 at Georgia Southern earlier this year. Wood, who currently paces the Horizon League with 18.6 points/game and also ranks among the league's best in all three shooting percentages, also has reached at least 20 points on eight other occasions. Most recently, Wood exploded in the second half against Green Bay for 21 points en route to a game-high 26 points in the win, including a season-high 11 makes from the charity stripe.

McPherson Back on Track: Fifth-year senior guard Brandon McPherson became the 29th player in Crusader basketball history to reach the 1,000 point milestone with a leaner from the baseline midway through the first half in the victory over Cleveland State Jan. 16. After failing to reach double figures in the seven-game stretch from Concordia through Wright State, McPherson has hit double figures in each of the last six games, including a pair of 20+ point games in wins over YSU and CSU. Last time out, McPherson scored 11 points and matched his season high with six assists in Valpo's win over Green Bay.

Johnson Showcases His Versatility: Redshirt junior forward Cory Johnson has made himself known as one of the league's premier post threats, one of just two league players that rank in the top-ten in both scoring and rebounding. But Johnson has stepped out behind the arc over the last month and showcased his shooting ability, as after going 0-of-4 over the season's first 15 games from downtown, he is 14-of-19 from deep over the last eight contests. None of his triples were bigger than his third one Sunday at Green Bay, which gave Valpo the lead for good in the win and capped a 20-point day in which Johnson shot 8-of-10 from the floor and 3-of-4 from 3-point range.

Broekhoff Continues to Produce: Freshman guard Ryan Broekhoff has enjoyed a stellar five-game stretch of production off the bench since the start of the Cleveland State game. After reaching double figures just twice in the season's first 18 games, Broekhoff has scored ten or more points three times in the last five, including a season-best 20 on six 3-pointers at Loyola. Over the five-game stretch, the freshman is averaging 11 PPG, 5.8 RPG, 1.4 APG and 1.4 BPG. Most recently, Broekhoff kicked off Valpo's late 11-0 run with a 3-pointer, the last of his ten points, and also recorded a huge blocked shot with 25 seconds left that helped secure the victory for the Crusaders.

Kenney, Kurth Step Up: The Crusaders' freshman duo in the backcourt of Matt Kenney and Tommy Kurth stepped up in the scoring column against Green Bay. The two combined to go a perfect 6-of-6 from the floor in the win and scored 17 points in addition to five rebounds and five assists. On the year, they have been two of Valpo's best ballhandlers, combining to hand out four assists/game while carrying the two best assist/turnover ratios on the team.

Quickly: Johnson's field goal percentage (.576) ranks 13th nationally ... the Crusaders are atop the HL in league-only games in offensive rebounding % (.345), but are last in defensive rebounding % (.636) ... Valpo is one of just two league teams with three or more road wins in league play (Butler).

CRUSADER ALL-TIME LEADERS ASSISTS

	NAME	YEARS	ASTS
1.	Bryce Drew	1994-98	626
2.	John McIlvain	1980-84	582
3.	Ali Berdiel	2001-06	507
4.	Jarryd Loyd	2004-08	405
5.	Todd Smith	1985-89	368
6.	Scott Anselm	1985-89	360
	Lubos Barton	1998-02	360
8.	Jamie Sykes	1993-98	359
9.	Rob Cavanaugh	1990-94	329
10.	Tracy Gipson	1989-93	316
11.	Milo Stovall	1998-02	295
12.	Jared Nuness	1997-02	290
13.	Tim Hostetler	1974-78	284
14.	Greg Tonagel	1998-04	280
15.	Brandon McPherson	2005-pres.	278
16.	Ron Howard	2003-06	247
17.	Jake Diebler	2005-09	225
18.	Mike Jones	1986-90	217
19.	Darryl Ashby	1974-78	201
20.	Randy Okrzesik	1980-82	200

FIELD GOAL PCT.

_	ILLD G	UALI	OI.
	NAME	YEARS	FG%
1.	Zoran Viskovic	1996-99	59.5%
2.	Ivan Vujic	1998-00	56.3%
3.	Raitis Grafs	1999-03	55.7%
4.	Urule Igbavboa	2005-pres.	53.6%
5.	Chris Ensminger	1992-96	52.3%
6.	Morris Smith*	1979-81	52.2%
7.	Dan Oppland	2002-06	51.7%
8.	Jeff Simmons	1978-82	51.5%
9.	Bill Jenkins	1994-98	50.4%
10.	Anthony Allison	1994-96	50.1%
	3.6: : 50:	0 0 11 1	

Minimum 500 field goal attempts

* - Failed to meet min. attempts requirement, but retains position when given minimum

THREE-POINT PCT

			\mathbf{O} I.
	NAME	YEARS	3PT%
1.	Samuel Haanpää	2006-08	44.5%
2.	Bryce Drew	1994-98	43.5%
	Shawn Huff	2004-08	43.5%
4.	Lance Barker	1991-95	42.8%
5.	Seth Colclasure	2002-06	42.6%
6.	Rob Cavanaugh	1990-94	42.3%
7.	Brandon McPherson	2005-pres.	42.1%
8.	Casey Schmidt	1992-94	41.0%
9.	Mike Jones	1986-90	40.9%
10.	Scott Anselm	1985-89	39.1%
	Minimum 150	career attempts	



Wright State at Valparaiso Thursday, February 4, 2010 - 7:05 p.m.

Men's Basketball Contact: Aaron Leavitt Aaron.Leavitt@valpo.edu 219.464.6953 (phone) * 219.464.5762 (fax) 1009 Union Street * Valparaiso, IN * 46383 www.valpoathletics.com

TEAM COMPARISON

I LAW 00		
	VALPO	WSU
Record	11-12	14-8
Points Scored	72.3	68.6
Points Allowed	72.7	59.5
First Half Pts.	34.2	33.8
Second Half Pts.	. 38.1	34.5
FG%	47.1%	44.0%
Opp. FG%	44.9%	42.2%
3-pt. %	39.3%	36.4%
Opp. 3-pt. %	36.4%	36.7%
Free Throw %	70.5%	75.0%
Total Rebounds	32.1	31.2
Offensive Rebs.	10.2	10.5
Reb. Margin	-1.0	+0.9
Assists	15.2	13.7
Turnovers	14.0	12.1
TO Forced	13.6	16.5
Steals	7.1	5.5
Blocks	2.3	2.4
Fouls	19.6	19.3
Home Attendance	e 2,598	5,085

		G	AIVII	0	1-G#	4 IVI					
DATE	SCORE	W/L	FG-FGA	PCT	3FG-FGA	PCT	FT-FTA	PCT	REB	ASST	TO
11/13	88-78	L	27-63	.429	7-22	.318	17-24	.708	29	18	9
11/15	88-77	L	29-67	.433	12-27	.444	7-10	.700	23	14	9
11/19	78-56	W	26-51	.510	7-19	.368	19-29	.655	38	13	19
11/22	90-60	L	21-64	.328	4-23	.174	14-21	.667	31	12	9
11/27	97-89	W	31-55	.564	9-17	.529	26-32	.813	34	23	19
11/28	80-64	L	23-60	.383	9-27	.333	9-13	.692	31	16	14
11/29	86-74	W	35-60	.583	8-17	.471	8-14	.571	34	24	11
12/5	84-67	L	24-45	.533	7-15	.467	12-15	.800	20	14	15
12/9	86-62	L	19-45	.422	5-18	.278	19-24	.792	28	9	18
12/12	81-49	W	31-59	.525	12-23	.522	7-13	.538	34	18	9
12/19	83-57	W	33-62	.532	8-19	.421	9-15	.600	45	27	19
12/22	75-72	L	25-50	.500	5-17	.294	17-27	.630	36	9	18
12/27	77-57	L	18-40	.450	6-16	.375	15-21	.714	22	5	18
12/31	55-54	W	20-51	.392	7-15	.467	8-10	.800	31	10	15
1/2	64-58	L	18-48	.375	4-17	.235	18-23	.783	31	10	13
1/8	77-67	L	26-51	.510	7-15	.467	8-11	.727	26	14	17
1/10	59-57	L	22-45	.489	9-18	.500	4-7	.571	31	15	19
1/14	70-66	W	25-58	.431	8-18	.444	12-16	.750	35	12	10
1/16	78-71	W	29-51	.569	8-20	.400	12-22	.545	34	20	16
1/21	64-58	W	17-53	.321	4-21	.190	26-34	.765	41	10	14
1/23	86-67	W	31-60	.517	11-21	.524	13-15	.867	43	19	11
1/29	85-82	L	29-61	.475	12-31	.387	12-20	.600	38	18	8
1/31	84-79	W	27-46	.587	11-22	.500	19-25	.760	24	20	12
	11/13 11/15 11/19 11/22 11/27 11/28 11/29 12/5 12/9 12/12 12/27 12/27 12/31 1/2 1/10 1/14 1/16 1/21 1/23 1/29	11/13 88-78 11/15 88-77 11/19 78-56 11/22 97-89 11/28 80-64 11/29 86-74 12/5 84-67 12/9 86-62 12/12 81-49 12/12 77-57 12/27 77-57 12/31 55-54 1/2 64-58 1/10 59-57 1/14 70-66 1/16 78-71 1/21 64-58 1/23 86-67 1/29 85-82	DATE SCORE W/L 11/13 88-78 L 11/15 88-77 L 11/19 78-56 W 11/29 90-60 L 11/27 97-89 W 11/28 80-64 L 11/29 86-74 W 12/5 84-67 L 12/9 86-62 L 12/12 81-49 W 12/12 81-49 W 12/22 75-72 L 12/23 77-57 L 1/2 64-58 L 1/8 77-67 L 1/14 70-66 W 1/14 70-66 W 1/21 64-58 W 1/23 86-67 W 1/29 85-82 L	DATE SCORE W/L FG-FGA 11/13 88-78 L 27-63 11/15 88-77 L 29-67 11/19 78-56 W 26-51 11/22 90-60 L 21-64 11/28 80-64 L 23-60 11/29 86-74 W 35-60 12/5 84-67 L 24-45 12/9 86-62 L 19-45 12/12 81-49 W 31-59 12/12 81-49 W 33-62 12/22 75-72 L 25-50 12/27 77-57 L 18-40 12/21 55-54 W 20-51 1/2 64-58 L 18-48 1/8 77-67 L 26-51 1/14 70-66 W 25-58 1/14 70-66 W 25-58 1/16 78-71 W 29-51 <	DATE SCORE W/L FG-FGA PCT 11/13 88-78 L 27-63 .429 11/15 88-77 L 29-67 .433 11/19 78-56 W 26-51 .510 11/22 90-60 L 21-64 .328 11/27 97-89 W 31-55 .564 11/28 80-64 L 23-60 .383 11/29 86-74 W 35-60 .583 12/5 84-67 L 24-45 .533 12/9 86-62 L 19-45 .422 12/19 83-57 W 33-62 .532 12/22 75-72 L 25-50 .500 12/23 77-57 L 18-49 .450 12/27 77-57 L 18-48 .375 1/2 64-58 L 18-48 .375 1/8 77-67 L 26-51 .510<	DATE SCORE W/L FG-FGA PCT 3FG-FGA 11/13 88-78 L 27-63 .429 7-22 11/15 88-77 L 29-67 .433 12-27 11/19 78-56 W 26-51 .510 7-19 11/22 90-60 L 21-64 .328 4-23 11/27 97-89 W 31-55 .564 9-17 11/28 80-64 L 23-60 .383 9-27 11/29 86-74 W 35-60 .583 8-17 12/5 84-67 L 24-45 .533 7-15 12/9 86-62 L 19-45 .422 5-18 12/19 83-57 W 31-59 .525 12-23 12/19 83-57 W 33-62 .532 8-19 12/22 75-72 L 25-50 .500 5-17 12/21 55-54 W	DATE SCORE W/L FG-FGA PCT 3FG-FGA PCT 11/13 88-78 L 27-63 .429 7-22 .318 11/15 88-77 L 29-67 .433 12-27 .444 11/19 78-56 W 26-51 .510 7-19 .368 11/22 90-60 L 21-64 .328 4-23 .174 11/29 97-89 W 31-55 .564 9-17 .529 11/28 80-64 L 23-60 .383 9-27 .333 11/29 86-74 W 35-60 .583 8-17 .471 12/5 84-67 L 24-45 .533 7-15 .467 12/9 86-62 L 19-45 .422 5-18 .278 12/19 83-57 W 31-59 .525 12-23 .522 12/19 83-57 W 33-62 .532 8-19 <td>11/13 88-78 L 27-63 .429 7-22 .318 17-24 11/15 88-77 L 29-67 .433 12-27 .444 7-10 11/19 78-56 W 26-51 .510 7-19 .368 19-29 11/22 90-60 L 21-64 .328 4-23 .174 14-21 11/27 97-89 W 31-55 .564 9-17 .529 26-32 11/28 80-64 L 23-60 .383 9-27 .333 9-13 11/29 86-74 W 35-60 .583 8-17 .471 8-14 12/9 86-62 L 19-45 .422 5-18 .278 19-24 12/19 86-62 L 19-45 .422 5-18 .278 19-24 12/19 86-62 L 19-45 .422 5-18 .278 19-24 12/19 86-62 L 1</td> <td>DATE SCORE W/L FG-FGA PCT 3FG-FGA PCT FT-FTA PCT 11/13 88-78 L 27-63 429 7-22 .318 17-24 .708 11/15 88-77 L 29-67 433 12-27 .444 7-10 .700 11/19 78-56 W 26-51 .510 7-19 .368 19-29 .655 11/22 97-89 W 31-55 .564 9-17 .529 26-32 .813 11/28 80-64 L 23-60 .383 9-27 .333 9-13 .692 11/29 86-74 W 35-60 .583 8-17 .471 8-14 .571 12/9 86-62 L 19-45 .422 5-18 .278 19-24 .792 12/19 86-62 L 19-45 .422 5-18 .278 19-24 .792 12/19 86-62 L <t< td=""><td>DATE SCORE W/L FG-FGA PCT 3FG-FGA PCT FT-FTA PCT REB 11/13 88-78 L 27-63 .429 7-22 .318 17-24 .708 29 11/15 88-77 L 29-67 .433 12-27 .444 7-10 .700 23 11/19 78-56 W 26-51 .510 7-19 .368 19-29 .655 38 11/22 90-60 L 21-64 .328 4-23 .174 14-21 .667 31 11/29 97-89 W 31-55 .564 9-17 .529 26-32 .813 34 11/28 80-64 L 23-60 .383 9-27 .333 9-13 .692 31 11/29 86-74 W 35-60 .583 8-17 .471 8-14 .571 34 12/5 84-67 L 24-45 .533 7-15<td>DATE SCORE W/L FG-FGA PCT 3FG-FGA PCT FT-FTA PCT REB ASST 11/13 88-78 L 27-63 .429 7-22 .318 17-24 .708 29 18 11/15 88-77 L 29-67 .433 12-27 .444 7-10 .700 23 14 11/19 78-56 W 26-51 .510 7-19 .368 19-29 .655 38 13 11/22 90-60 L 21-64 .328 4-23 .174 14-21 .667 31 12 11/29 97-89 W 31-55 .564 9-17 .529 26-32 .813 34 23 11/28 80-64 L 23-60 .383 9-27 .333 9-13 .692 31 16 11/29 86-74 W 35-60 .583 8-17 .471 8-14 .571 .34</td></td></t<></td>	11/13 88-78 L 27-63 .429 7-22 .318 17-24 11/15 88-77 L 29-67 .433 12-27 .444 7-10 11/19 78-56 W 26-51 .510 7-19 .368 19-29 11/22 90-60 L 21-64 .328 4-23 .174 14-21 11/27 97-89 W 31-55 .564 9-17 .529 26-32 11/28 80-64 L 23-60 .383 9-27 .333 9-13 11/29 86-74 W 35-60 .583 8-17 .471 8-14 12/9 86-62 L 19-45 .422 5-18 .278 19-24 12/19 86-62 L 19-45 .422 5-18 .278 19-24 12/19 86-62 L 19-45 .422 5-18 .278 19-24 12/19 86-62 L 1	DATE SCORE W/L FG-FGA PCT 3FG-FGA PCT FT-FTA PCT 11/13 88-78 L 27-63 429 7-22 .318 17-24 .708 11/15 88-77 L 29-67 433 12-27 .444 7-10 .700 11/19 78-56 W 26-51 .510 7-19 .368 19-29 .655 11/22 97-89 W 31-55 .564 9-17 .529 26-32 .813 11/28 80-64 L 23-60 .383 9-27 .333 9-13 .692 11/29 86-74 W 35-60 .583 8-17 .471 8-14 .571 12/9 86-62 L 19-45 .422 5-18 .278 19-24 .792 12/19 86-62 L 19-45 .422 5-18 .278 19-24 .792 12/19 86-62 L <t< td=""><td>DATE SCORE W/L FG-FGA PCT 3FG-FGA PCT FT-FTA PCT REB 11/13 88-78 L 27-63 .429 7-22 .318 17-24 .708 29 11/15 88-77 L 29-67 .433 12-27 .444 7-10 .700 23 11/19 78-56 W 26-51 .510 7-19 .368 19-29 .655 38 11/22 90-60 L 21-64 .328 4-23 .174 14-21 .667 31 11/29 97-89 W 31-55 .564 9-17 .529 26-32 .813 34 11/28 80-64 L 23-60 .383 9-27 .333 9-13 .692 31 11/29 86-74 W 35-60 .583 8-17 .471 8-14 .571 34 12/5 84-67 L 24-45 .533 7-15<td>DATE SCORE W/L FG-FGA PCT 3FG-FGA PCT FT-FTA PCT REB ASST 11/13 88-78 L 27-63 .429 7-22 .318 17-24 .708 29 18 11/15 88-77 L 29-67 .433 12-27 .444 7-10 .700 23 14 11/19 78-56 W 26-51 .510 7-19 .368 19-29 .655 38 13 11/22 90-60 L 21-64 .328 4-23 .174 14-21 .667 31 12 11/29 97-89 W 31-55 .564 9-17 .529 26-32 .813 34 23 11/28 80-64 L 23-60 .383 9-27 .333 9-13 .692 31 16 11/29 86-74 W 35-60 .583 8-17 .471 8-14 .571 .34</td></td></t<>	DATE SCORE W/L FG-FGA PCT 3FG-FGA PCT FT-FTA PCT REB 11/13 88-78 L 27-63 .429 7-22 .318 17-24 .708 29 11/15 88-77 L 29-67 .433 12-27 .444 7-10 .700 23 11/19 78-56 W 26-51 .510 7-19 .368 19-29 .655 38 11/22 90-60 L 21-64 .328 4-23 .174 14-21 .667 31 11/29 97-89 W 31-55 .564 9-17 .529 26-32 .813 34 11/28 80-64 L 23-60 .383 9-27 .333 9-13 .692 31 11/29 86-74 W 35-60 .583 8-17 .471 8-14 .571 34 12/5 84-67 L 24-45 .533 7-15 <td>DATE SCORE W/L FG-FGA PCT 3FG-FGA PCT FT-FTA PCT REB ASST 11/13 88-78 L 27-63 .429 7-22 .318 17-24 .708 29 18 11/15 88-77 L 29-67 .433 12-27 .444 7-10 .700 23 14 11/19 78-56 W 26-51 .510 7-19 .368 19-29 .655 38 13 11/22 90-60 L 21-64 .328 4-23 .174 14-21 .667 31 12 11/29 97-89 W 31-55 .564 9-17 .529 26-32 .813 34 23 11/28 80-64 L 23-60 .383 9-27 .333 9-13 .692 31 16 11/29 86-74 W 35-60 .583 8-17 .471 8-14 .571 .34</td>	DATE SCORE W/L FG-FGA PCT 3FG-FGA PCT FT-FTA PCT REB ASST 11/13 88-78 L 27-63 .429 7-22 .318 17-24 .708 29 18 11/15 88-77 L 29-67 .433 12-27 .444 7-10 .700 23 14 11/19 78-56 W 26-51 .510 7-19 .368 19-29 .655 38 13 11/22 90-60 L 21-64 .328 4-23 .174 14-21 .667 31 12 11/29 97-89 W 31-55 .564 9-17 .529 26-32 .813 34 23 11/28 80-64 L 23-60 .383 9-27 .333 9-13 .692 31 16 11/29 86-74 W 35-60 .583 8-17 .471 8-14 .571 .34

CAME-BY-CAME

2009-10 TEAM MILESTONES


Most points 97, at Georgia Southern Fewest points 55, Milwaukee Most points allowed 90, at Michigan St. Fewest points allowed 49, Toledo Highest FG percentage .587, at Green Bay Lowest FG percentage .321, at UIC Highest opponent FG percentage .578, at Ball St. Lowest opponent FG percentage .310, Concordia Most three-pointers made 12, three times Most three-pointers attempted 31, at Milwaukee Most three-point makes allowed 13, at Milwaukee Fewest three-point makes allowed 1, Toledo Most free throws made 26, twice Most free throws attempted 34, at UIC Most free throw makes allowed 32, at Ball St. Fewest free throw makes allowed 7, Milwaukee Most rebounds 45, Concordia Most offensive rebounds 19, at UIC Fewest rebounds 20, at Butler Most rebounds allowed 45, at Michigan St. Fewest rebounds allowed 21, at Butler Most assists 27, Concordia Fewest assists 5, at Akron 19, four times Most turnovers Fewest turnovers 8, at Milwaukee 20, at Georgia Southern Most turnovers forced Fewest opponent turnovers 9, four times Most fouls 30, at Ball St. Fewest fouls 12, Cleveland St.

2009-10 INDIVIDUAL MILESTONES

39, Wood at Georgia Southern Most points, game 21, twice (M.R. Wood at GB [2nd]) Most points, half Highest FG% (min. 5 att.) .800, twice (M.R. Johnson at GB) Highest 3PT% (min. 3 att.) 1.000. Johnson at Detroit Highest FT% (min. 4 att.) 1.000, 11 times (M.R. Wood at UWM) Most rebounds 14, Little at Loyola Most assists 7, Kenney vs. Ark.-Fort Smith 7, Johnson at IPFW Most turnovers 5, Johnson at Purdue Most steals Most blocks 3, twice (M.R. Broekhoff CSU) 37, twice (M.R. Johnson at Detroit) Most minutes played

VALPO'S RECORD WHEN...

Shooting better than opp.	9-3
Shooting worse than opp.	2-8
Leading at halftime	9-2
Trailing at halftime	2-10
Outrebounding opp.	6-1
Outrebounded by opp.	5-11
Scoring 75+ points	8-3
Scoring 70-74 points	1-1
Scoring 60-69 points	1-5
Scoring less than 60	1-3
Committing more TOs	7-8
Committing fewer TOs	4-4
Game decided by 5 or less pts.	3-3
Game decided by 6-10 pts.	3-3
Game decided by 11-15 pts.	1-1
Game decided by 15+ pts.	4-5
Making more threes than opp.	5-6



Wright State at Valparaiso Thursday, February 4, 2010 - 7:05 p.m.

Men's Basketball Contact: Aaron Leavitt
Aaron.Leavitt@valpo.edu
219.464.6953 (phone) * 219.464.5762 (fax)
1009 Union Street * Valparaiso, IN * 46383



#1 MICHAEL ROGERS

Guard * Junior * 6'6" Kingston, Jamaica/ Redemption [N.Y.] Christian

- Has appeared in all 23 games this season, making 13 starts
- Ranks seventh in HL-only action (.433) in 3-point percentage
- Posted 11 points, including a pair of 3-pointers, and four rebounds in win 1/21 at UIC
- Surpassed 500-point milestone for his career with a quartet of 3-pointers 1/10 at Wright St., matching season high with 12 points
- Came off bench with 11 points, five rebounds and season-high three assists 12/19 vs. Concordia
- Connected on three trifectas en route to 12 points 12/5 at #23/20 Butler
- Matched career best with four free throws made 11/27 at Georgia Southern

				nnn	valpoathli	etics.com							
Opponent Date	GS	Min	FG-FGA	3FG-FGA	FT-FTA	O-D	REB	PF	Α	то	Blk	Stl	Pts
at Ball St. 11/13	*	12	2-3	0-0	2-2	0-2	2	0	1	0	0	1	6
at #6/4 UNC 11/15	*	20	0-3	0-3	0-0	0-1	1	1	2	0	0	2	0
IU-South Bend 11/19		20	1-5	1-4	1-2	2-4	6	0	0	2	0	0	4
at #2/2 MSU 11/22		22	2-7	0-4	0-0	3-1	4	1	1	2	0	0	4
at Ga. Southern 11/27		14	1-2	1-1	4-4	0-1	1	0	0	2	0	1	7
vs. Troy 11/28		10	0-2	0-2	0-0	0-0	0	0	0	1	0	3	0
vs. ArkFort Smith 11/29		14	4-4	1-1	0-0	0-1	1	1	1	1	0	0	9
at #23/20 Butler 12/5		25	4-6	3-4	1-2	1-1	2	2	2	1	1	0	12
at #5/5 Purdue 12/9		16	3-6	1-3	0-0	0-2	2	3	1	2	0	0	7
Toledo 12/12		15	3-6	3-4	0-0	2-1	3	0	1	0	0	1	9
Concordia (Wis.) 12/19		21	4-8	2-4	1-2	2-3	5	2	3	2	0	1	11
at IPFW 12/22		10	1-1	0-0	0-0	1-0	1	4	0	1	1	0	2
at Akron 12/27		15	0-2	0-1	1-2	0-1	1	2	1	1	0	0	1
Milwaukee 12/31	*	34	4-10	0-2	0-0	0-2	2	2	1	3	0	1	8
Green Bay 1/2	*	28	1-4	1-3	0-0	0-1	1	3	1	1	0	0	3
at Detroit 1/8	*	32	2-6	1-2	0-0	1-2	3	3	1	3	0	0	5
at Wright St. 1/10	*	24	4-7	4-6	0-0	1-0	1	1	0	3	0	0	12
Youngstown St. 1/14	*	28	2-7	0-1	0-0	4-2	6	1	0	0	2	1	4
Cleveland St. 1/16	*	17	0-3	0-1	1-2	2-1	3	0	1	3	0	0	1
at UIC 1/21	*	23	4-7	2-3	1-2	1-3	4	2	0	0	0	1	11
at Loyola 1/23	*	20	2-4	1-2	0-0	1-1	2	4	0		0	0	5
at Milwaukee 1/29	*	20	2-5	1-4	0-0	0-4	4	3	0	0	0	0	5
at Green Bay 1/31		15	0-2	0-2	0-0	0-1	1	1	1	0	0	1	0
2009-2010	23-13	455	46-110	22-57	12-18	21-35	56	36	18	29	4	13	126
Pct./Per Game		19.8	.418	.386	.667		2.4		0.8		-		5.5
CAREER	85-48	1796	204-467	69-209	58-89	97-210	307	123	74	111	11	56	535
Pct./Per Game		21.1	.437	.330	.652		3.6		0.9				6.3

Season Highs 12, twice (M.R. 1/10/10)

Points

 Rebounds
 6, twice (M.R. 1/14/10)

 Assists
 3, Concordia (12/19/09)

 FG Made
 4, six times (M.R. 1/21/10)

 3Pt Made
 4, at Wright St. (1/10/10)

 FT Made
 4, at Georgia Southern (11/27/09)

Career Highs

 Points
 23, Marian (11/15/08)

 Rebounds
 15, Wright St. (1/10/09)

 Assists
 6, Green Bay (1/24/09)

 FG Made
 11, Marian (11/15/08)

 3Pt Made
 5, Wright St. (3/1/08)

 FT Made
 4, four times (M.R. 11/27/09)



#4 CORY JOHNSON

Forward * Sr./Jr. * 6'7" Duluth, Minn/Duluth East [lowa State]

- Only Crusader to start all 23 games this year
- Ranks among league's best in scoring (15.7, 5th), rebounding (6.2, 7th) and field goal pct. (.576, 2nd), ranking 13th nationally in the latter category
- Has connected at a league-best .737 (14-of-19) clip from 3PT after going 0-for-4 from deep out of league
- Has scored in double figures 20 times, including 20 or more points on seven occasions
- Paced Crusaders in rebounding in 12 games
- Scored 20 points on 8-of-10 shooting and hit goahead 3-pointer last time out at Green Bay
- Hit first three 3-pointers of season in 10-of-16 effort en route to career-best 31 points 1/8 at Detroit
- Scored 26 points 11/29 vs. Arkansas-Fort Smith
- Recorded double-double with 16 points and 12 rebounds 11/19 against IU-South Bend

	Opponent	Date	GS		FG-FGA	3FG-FGA		O-D	REB	PF	Α	TO	Blk	Stl	Pts
	at Ball St.	11/13	*	35	9-14	0-1	3-8	4-5	9	2	0	2	0	3	21
	at #6/4 UNC	11/15	*	29	3-11	0-1	1-1	3-2	5	4	4	3	0	1	7
	IU-South Bend	11/19	*	34	6-9	0-0	4-6	4-8	12	2	1	1	2	2	16
	at #2/2 MSU	11/22	*	30	6-14	0-1	4-9	1-1	2	1	1	2	0	0	16
	at Ga. Southern	11/27	*	16	4-9	0-0	6-7	3-2	5	5	2	2	0	0	14
	vs. Troy	11/28	*	23	4-10	0-0	3-4	5-3	8	1	0	1	1	0	11
	vs. ArkFort Smith	11/29	*	34	12-16	0-0	2-5	4-5	9	2	2	3	3	0	26
	at #23/20 Butler	12/5	*	27	6-8	0-0	5-5	1-4	5	4	2	2	0	0	17
	at #5/5 Purdue	12/9	*	27	3-7	0-1	5-6	2-2	4	4	2	2	0	5	11
	Toledo	12/12	*	26	7-10	0-0	1-3	3-6	9	1	1	0	1	3	15
	Concordia (Wis.)	12/19	*	21	9-13	0-0	2-2	2-3	5	0	1	2	2	2	20
	at IPFW ` ´	12/22	*	34	7-9	0-0	8-13	4-4	8	4	0	7	0	1	22
	at Akron	12/27	*	27	4-6	0-0	3-4	0-2	2	2	0	3	0	1	11
	Milwaukee	12/31	*	29	2-8	0-0	1-1	0-5	5	3	0	2	0	2	5
	Green Bay	1/2	*	28	3-6	0-0	8-9	1-2	3	5 2	0	3	1	0	14
	at Detroit	1/8	*	37	10-16	3-3	8-10	3-2	5	2	2	1	1	1	31
	at Wright St.	1/10	*	33	7-9	2-2	1-3	3-6	9	2	1	5	1	1	17
	Youngstown St.	1/14	*	33	4-11	1-2	1-2	1-5	6	1	2	3	0	1	10
,	Cleveland St.	1/16	*	33	4-7	2-3	5-10	1-6	7	3	0	2	2	1	15
'	at UIC	1/21	*	32	2-5	0-1	5-6	6-6	12	2	4	6	1	1	9
,	at Loyola	1/23	*	26	4-10	1-1	3-3	2-2	4	1	5	1	0	0	12
	at Milwaukee	1/29	*	30	8-11	2-3	3-6	3-4	7	4	1	2	1	1	21
	at Green Bay	1/31	*	32	8-10	3-4	1-2	1-1	2	4	3	3	1	0	20
'															
9	2009-2010		23-23	676	132-229	14-23	83-125	57-86	143	59	34	58	17	26	361
)	Pct./Per Game			29.4	.576	.609	.664		6.2		1.5				15.7
1															

Season Highs

Points 31, at Detroit (1/8/10)
Rebounds 12, twice (M.R. 1/21/10)
Assits 5, at Loyola (1/23/10)
FG Made 12, vs. Ark.-Fort Smith (11/29/09)
3Pt Made 3, twice (M.R. 1/31/10)
FT Made 8, three times (M.R. 1/8/10)

Career Highs (at Valpo)

Points 31, at Detroit (1/8/10)
Rebounds 12, twice (M.R. 1/21/10)
Assists 5, at Loyola (1/23/10)
FG Made 12, vs. Ark.-Fort Smith (11/29/09)
3Pt Made 3, twice (M.R. 1/31/10)
FT Made 8, three times (M.R. 1/8/10)



Wright State at Valparaiso Thursday, February 4, 2010 - 7:05 p.m.

Men's Basketball Contact: Aaron Leavitt
Aaron.Leavitt@valpo.edu
219.464.6953 (phone) * 219.464.5762 (fax)
1009 Union Street * Valparaiso, IN * 46383
www.valpoathletics.com



#5 CAMERON WITT

Forward * Sophomore * 6'9" Launceston, Tasmania, Australia/Launceston

- Has appeared in 21 of Valpo's 23 games this year
- Integral part of Crusader win 1/23 at Loyola, scoring five points and grabbing a season-best six rebounds in 14 minutes
- Saw 14 minutes of action 1/2 against Green Bay, going for four points and four rebounds
- Played key 11 minutes in first half 12/31 against Milwaukee, tying for team-high honors with five rebounds
- Made first start of season 12/27 at Akron
- Posted season-best six points 11/28 vs. Troy
- Saw a season-high 19 minutes of action 11/15 at #6/4 North Carolina
- Matched career best with four assists against the Tar Heels

							······································									
ī	Opponent	Date	GS	Min	FG-FGA	3FG-FGA	FT-FTA		REB	PF	Α	ТО	Blk	StI	Pts	
	at Ball St.	11/13		11	0-2	0-1	0-0	0-1	1	4	1	0	0	0	0	
	at #6/4 UNC	11/15		19	0-3	0-0	0-0	0-1	1	3	4	1	1	0	0	
	IU-South Bend	11/19		2	0-0	0-0	0-0	0-0	0	2	0	2	0	0	0	
	at #2/2 MSU	11/22		7	0-2	0-0	0-0	0-0	0	3	0	0	0	0	0	
	at Ga. Southern	11/27		13	1-4	0-0	0-0	0-1	1	4	1	1	0	1	2	
	vs. Troy	11/28		14	3-6	0-0	0-0	0-3	3	5	2	3	0	0	6	
	vs. ArkFort Smith	11/29		2	1-2	0-0	0-0	0-0	0	1	0	0	0	0	2	
	at #23/20 Butler	12/5					Di	d Not P	lay							
	at #5/5 Purdue	12/9		11	0-0	0-0	0-0	1-1	2	1	0	2	0	0	0	
	Toledo	12/12		14	1-3	0-0	0-0	0-2	2	4	1	1	1	0	2	
,	Concordia (Wis.)	12/19		9	1-3	0-0	0-0	1-1	2	4	0	2	0	0	2	
	at IPFW `	12/22		1	0-0	0-0	0-0	0-1	1	0	0	0	0	0	0	
	at Akron	12/27	*	13	0-1	0-0	0-0	0-1	1	5	0	1	0	0	0	
	Milwaukee	12/31		11	1-2	0-0	0-0	3-2	5	1	0	2	1	0	2	
	Green Bay	1/2		15	2-4	0-0	0-1	1-3	4	1	0	1	0	0	4	
	at Detroit	1/8					Di	d Not P	lay							
	at Wright St.	1/10		5	0-0	0-0	0-0	0-1	1	0	0	0	0	0	0	
	Youngstown St.	1/14		6	1-2	0-0	0-0	0-1	1	4	0	0	0	0	2	
-	Cleveland St.	1/16		6	1-2	0-0	0-0	1-1	2	0	0	1	0	0	2	
	at UIC	1/21		9	0-1	0-0	0-0	0-0	0	2	0	0	0	0	0	
	at Loyola	1/23		14	1-2	0-0	3-4	4-2	6	2	0	2	1	0	5	
	at Milwaukee	1/29		10	2-3	0-0	1-1	0-1	1	1	0	0	0	0	5	
	at Green Bay	1/31		7	0-0	0-0	0-0	0-0	0	1	0	0	1	0	0	
,																
	2009-2010		21-1	199	15-42	0-1	4-6	11-23		48	9	19	5	1	34	
t l	Pct./Per Game			9.5	.357	.000	.667		1.6		0.4				1.6	
	CAREER		52-10	615	78-176	3-21	20-38	36-54		113	24	54	18	4	179	
	Pct./Per Game			11.8	.443	.143	.526		1.7		0.5				3.4	

Points 6, vs. Troy (11/28/09)
Rebounds 6, at Loyola (1/23/10)
Assists 4, at North Carolina (11/15/09)
FG Made 3Pt Made None
FT Made 3, at Loyola (1/23/10)

| Career Highs | 16, Marian (11/15/08) | Rebounds | 7, twice (M.R. 2/18/09) | Assists | 4, twice (M.R. 11/15/08) | FG Made | 8, Marian (11/15/08) | Thade | 1, three times (M.R. 2/7/09) | FT Made | 3, three times (M.R. 1/23/10) | 3, three times (M.R. 1/23/10) |



#10 BRANDON McPHERSON


Guard * 5th/Sr. * 6'1" Indianapolis, Ind./ Lawrence North

- Has appeared in all 23 games this year, making 17 starts
- Fifth-year senior became 29th player in Valpo history to pass 1,000 career points 1/16 against Cleveland St. en route to 21 points on 8-of-11 shooting
- Currently tied for league lead in 3-point percentage (.457)
- Seventh in Crusader history in career 3-point percentage (.421); ninth in 3-pointers made (147)
- Leads team in assists with 2.7/game; 278 career assists ranks 15th in Crusader history
- Has scored in double figures 12 times on the year, including each of the last six games
- Set a new career high with 25 points 11/19 against IU-South Bend, including five 3-pointers

Opponent at Ball St. at #6/4 UNC IU-South Bend	Date 11/13 11/15 11/19	*	29 31 28	2-7 7-14 7-9	3FG-FGA 1-4 4-6 5-6	6-7 2-2 6-8	O-D 1-2 0-2 0-1	3 2 1	PF 2 4 3	A 6 0 2	TO 1 1 4	Blk 0 0 0	Stl 0 1 1	Pts 11 20 25
at #2/2 MSU at Ga. Southern vs. Troy vs. ArkFort Smith	11/22 11/27 11/28 11/29	*	28 33 20 31	3-10 3-7 2-5 6-12	2-5 2-3 2-5 4-8	1-2 2-2 0-0 2-2	0-2 1-2 0-1 0-2	2 3 1 2	4 4 1 2	3 6 3 4	4 2 2	0 0 0	0 2 1	9 10 6 18
at #23/20 Butler at #5/5 Purdue Toledo	12/5 12/9 12/12	*	31 25 24	2-6 1-2 5-13	0-1 0-1 3-8	2-2 2-2 2-2	2-0 0-0 0-1	2 0 1	1 2 3	3 1 3	4 1 1	0 0 0	0 0	6 4 15
Concordia (Wis.) at IPFW at Akron	12/22 12/27		23 31 23	3-8 3-10 2-4	1-3 0-3 1-3	1-2 2-2 3-3	0-5 0-1 0-2	5 1 2	4 5 1	1 2 0	0 3 2	1 0 0	0 0 0	8 8 8 3
Milwaukee Green Bay at Detroit at Wright St.	12/31 1/2 1/8 1/10	*	21 20 21 26	1-5 2-6 1-5 3-6	0-1 1-3 0-3 1-2	1-2 2-2 0-0 0-0	0-0 0-1 0-0 0-1	0 1 0	2 3 3 4	3 4 1	1 1 3 2	1 0 0	1 0 0	3 7 2 7
Youngstown St. Cleveland St. at UIC	1/14 1/16 1/21	* *	32 29 29	9-16 8-11 3-6	4-6 2-4 0-2	0-0 3-3 4-6	0-3 0-0 2-3	3 0 5	3 2 1	2 2 2	0 3 1	0 0 0	3 1 2	22 21 10
at Loyola at Milwaukee at Green Bay	1/23 1/29 1/31	* *	31 29 30	4-8 5-10 4-8	2-4 5-7 2-4	0-0 2-3 1-1	0-4 0-3 0-2	4 3 2	1 5 0	4 4 6	2 1 2	0 0 0	0 1 0	10 17 11
2009-2010 Pct./Per Game		23-17	625 27.2	86-188 .457	42-92 .457	44-53 .830	6-38	44 1.9	60	63 2.7	42	2	16	258 11.2
CAREER Pct./Per Game		120-75	2863 23.9	366-777 .471	147-349 .421	184-237 .776	44-197	7 241 2.0	270	278 2.3	184	12	60	1063 8.9

Career Highs

Points 25, IUSB (11/19/09)
Rebounds 6, twice (M.R. 2/1/07)
Assists 9, Marquette (11/27/06)
FG Made 9, Youngstown St. (1/14/10)
SP Made 5, four times (M.R. 1/29/10)
FT Made 8, twice (M.R. 12/23/06)



Wright State at Valparaiso Thursday, February 4, 2010 - 7:05 p.m.

Men's Basketball Contact: Aaron Leavitt
Aaron.Leavitt@valpo.edu
219.464.6953 (phone) * 219.464.5762 (fax)
1009 Union Street * Valparaiso, IN * 46383
www.valpoathletics.com



#14 HOWARD LITTLE

Guard * Junior * 6'3" Chicago, III./Stoneridge [Calif.] School

- Has appeared in all 23 of Valpo's games this season, making 12 starts
- Tallied first double-double of his career 1/23 at Loyola, scoring a season-best 15 points and matching his career high with 14 rebounds
- Surpassed 500 points for his career 1/21 at UIC, scoring 14 points and setting a new career high with seven made free throws
- Leads Crusaders in steals (1.3/game); ranks third on squad in rebounding (4.3/game)
- Has scored in double figures seven times on the year
- Posted ten points, five rebounds (including four offensive) and three steals 1/2 against Green Bay
- Scored a season-high 14 points 12/5 at #23/20 Butler, going 6-of-10 from the floor

						wwn	vaipoainie.	11113.00771							
Ī	Opponent	Date	GS	Min	FG-FGA	3FG-FGA	FT-FTA	O-D	REB	PF	Α	то	Blk	Stl	Pts
	at Ball St.	11/13	*	20	4-6	2-3	0-0	1-2	3	5	0	1	1	2	10
	at #6/4 UNC	11/15	*	15	1-6	0-2	0-0	1-3	4	3	0	1	0	1	2
	IU-South Bend	11/19		31	5-9	0-2	1-3	1-3	4	2	2	0	1	2	11
	at #2/2 MSU	11/22	*	26	1-4	0-1	0-0	5-1	6	1	3	0	0	3	2
	at Ga. Southern	11/27		24	2-3	0-0	2-3	1-3	4	3	4	2	0	4	6
	vs. Troy	11/28		13	1-6	0-2	0-0	0-2	2	0	0	1	0	1	2
	vs. ArkFort Smith			30	3-7	2-2	2-2	3-2	5	4	3	1	0	2	10
	at #23/20 Butler	12/5		31	6-10	0-3	2-4	0-2	2	1	3	1	0	1	14
	at #5/5 Purdue	12/9	*	25	0-3	0-2	1-2	0-3	3	4	0	3	0	1	1
	Toledo	12/12		24	2-5	1-2	0-0	0-3	3	1	0	0	0	1	5
	Concordia (Wis.)			24	1-4	0-2	0-1	4-2	6	2	5	3	1	0	2
	at IPFW	12/22		26	2-5	0-1	1-2	1-6	7	5	0	1	0	1	5
	at Akron	12/27		27	2-4	0-1	2-4	1-3	4	2	2	4	0	0	6
	Milwaukee	12/31	*	14	1-3	0-0	0-1	2-2	4	1	0	1	1	0	2
	Green Bay	1/2	*	30	4-7	0-2	2-4	4-1	5	5	1	3	0	3	10
	at Detroit	1/8	*	20	3-3	0-0	0-0	3-4	7	1	2	1	0	2	6
	at Wright St.	1/10		17	1-3	0-1	0-1	1-2	3	3	1	0	0	1	2
	Youngstown St.	1/14		20	2-4	0-1	2-4	1-0	1	1	0	0	0	0	6
	Cleveland St.	1/16		17	3-4	0-0	0-0	2-1	3	2	5	1	0	0	6
	at UIC	1/21		26	3-7	1-3	7-9	3-1	4	3	2	1	0	3	14
	at Loyola	1/23		30	7-11	0-1	1-2	4-10	14	1	3	1	0	3	15
	at Milwaukee	1/29		25	2-3	1-2	0-1	1-2	3	4	0	0	0	0	5
	at Green Bay	1/31		11	0-2	0-2	0-0	0-1	1	5	0	1	0	0	0
,	2009-2010		23-12	526	56-119	7-35	23-43	39-59	98	59	36	27	4	31	142
	Pct./Per Game		· -	22.9	.471	.200	.535		4.3		1.6		•		6.2
	CAREER		89-43	1764	191-449	53-165	87-158	123-171	294	188	95	100	8	93	522
	Pct./Per Game			19.8	.425	.321	.551		3.3	. 30	1.1				5.9

	Season Highs
Points	15, at Loyola (1/23/10)
Rebounds	14, at Loyola (1/23/10)
Assists	5, twice (M.R. 1/16/10)
FG Made	7, at Loyola (1/23/10)
3Pt Made	2, twice (M.R. 11/29/09)
FT Made	7, at UIC (1/21/10)

	Career Highs
Points	28, Green Bay (1/24/09)
Rebounds	14, twice (M.R. 1/23/10
Assists	5, twice (M.R. 1/16/10
FG Made	9, Green Bay (1/24/09)
3Pt Made	6, Green Bay (1/24/09)
FT Made	7, at UIC (1/21/10)



#20 TOMMY KURTH

Guard * Freshman * 6'1" Osceola, Ind./ Penn

- Freshman has appeared in 22 games this year, starting each of the last $15\,$
- Solid ballhandler is second on team with assist/turnover ratio of 1.70
- Connected on a pair of 3-pointers last time out at Green Bay to match season-high six points
- Matched season-best with five assists 1/16 in win over Cleveland State
- Pulled down a career-best six rebounds at IPFW 12/22
- Handed out four assists and registered four steals 12/19 against Concordia
- Knocked down a pair of triples for six points 12/5 at Butler
- Dished out five assists without committing a turnover in first career game 11/13 at Ball State

	2	D			FO FO 4	250 504	ET ETA	0.0	DED	D.E.		т.	DII	041	D4 :
	Opponent	Date	GS		FG-FGA	3FG-FGA			REB	PF	Α	TO	Blk	Stl	Pts
	at Ball St.	11/13		21	0-3	0-3	0-0	0-1	1	2	5	0	0	2	0
	at #6/4 UNC	11/15		8	1-1	1-1	0-2	0-0	0	2	0	0	0	0	3
	IU-South Bend	11/19		8	1-1	1-1	0-0	0-1	1	1	0	0	0	0	3
	at #2/2 MSU	11/22		15	0-1	0-1	0-0	0-1	1	3	1	0	1	1	0
	at Ga. Southern	11/27		3	0-0	0-0	0-0	0-0	0	0	0	1	0	0	0
	vs. Troy	11/28		14	0-3	0-2	0-0	0-2	2	1	2	0	0	2	0
	vs. ArkFort Smith							d Not F							
	at #23/20 Butler	12/5		16	2-2	2-2	0-0	0-1	1	3	2	1	0	1	6
	at #5/5 Purdue	12/9	*	26	1-3	0-2	1-1	0-0	0	1	2	2	0	1	3
.	Toledo	12/12	*	27	1-1	1-1	1-3	0-4	4	1	2	0	0	1	4
'	Concordia (Wis.)		*	28	0-0	0-0	0-0	0-3	3	2	4	1	0	4	0
	at IPFW	12/22	*	27	1-4	1-3	0-0	1-5	6	1	1	2	0	1	3
	at Akron	12/27	*	25	0-1	0-1	0-0	0-1	1	3	0	3	0	1	0
	Milwaukee	12/31	*	21	0-1	0-1	0-0	0-2	2	2	2	0	0	0	0
	Green Bay	1/2	*	20	0-0	0-0	2-3	0-1	1	0	1	0	0	0	2
	at Detroit	1/8	*	28	1-3	1-2	0-0	0-4	4	1	1	1	0	1	3
	at Wright St.	1/10	*	20	2-2	0-0	1-1	0-2	2	1	3	2	0	0	5
	Youngstown St.	1/14	*	24	0-1	0-1	3-4	0-3	3	2	1	2	0	2	3
	Cleveland St.	1/16	*	33	1-4	1-4	0-1	0-3	3	2	5	2	0	0	3
/	at UIC	1/21	*	24	0-4	0-2	0-0	1-0	1	1	1	3	0	0	0
	at Loyola	1/23	*	12	0-0	0-0	0-0	0-1	1	1	2	1	0	0	0
	at Milwaukee	1/29	*	11	0-3	0-3	0-0	0-1	1	0	3	0	0	1	0
ı	at Green Bay	1/31	*	22	2-2	2-2	0-0	0-3	3	3	1	2	0	0	6
١															
	2009-2010		22-15	433	13-40	10-32	8-15	2-39	41	33	39	23	1	18	44
ı	Pct./Per Game			19.7	.325	.313	.533		1.9		1.8				2.0

Season Highs Points 6, twice (M.R. 1/31/10) Rebounds 6, at IPFW (12/22/09) Assists 5, twice (M.R. 1/16/10) FG Made 2, three times (M.R. 1/31/10) 3Pt Made 2, twice (M.R. 1/31/10) FT Made 3, Youngstown St. (1/14/10)

	Career Highs
Points	6, twice (M.R. 1/31/10
Rebounds	6, at IPFW (12/22/09
Assists	5, twice (M.R. 1/16/10
FG Made	2, three times (M.R. 1/31/10
Pt Made	2, twice (M.R. 1/31/10
T Made	3, Youngstown St. (1/14/10



Wright State at Valparaiso Thursday, February 4, 2010 - 7:05 p.m.

> Men's Basketball Contact: Aaron Leavitt Aaron.Leavitt@valpo.edu 219.464.6953 (phone) * 219.464.5762 (fax) 1009 Union Street * Valparaiso, IN * 46383 www.valpoathletics.com



#23 MATT KENNEY

Guard * Freshman * 6'3" Mooresville, Ind./ Mooresville

- Has appeared in all 22 games, making five starts
- Leads team with 2.83 assist/turnover ratio and is third on squad with 2.2 assists/game
- Matched season best with 11 points on 4-of-4 shooting and handed out four assists last time out in win over GB
- Scored nine points and grabbed career-best four rebounds 1/29 at Milwaukee
- Played career-high 26 minutes 12/31 in win over Milwaukee, scoring ten points on 4-of-5 shooting
- Knocked down three 3-pointers en route to careerhigh 11 points 11/28 vs. Troy
- Registered seven assists without a turnover in win over Arkansas-Fort Smith 11/29

							1								
	Opponent	Date	GS		FG-FGA	3FG-FGA			REB	PF	Α	то	Blk	Stl	Pts
	at Ball St.	11/13		20	0-1	0-1	2-3	2-0	2	4	2	1	0	1	2
	at #6/4 UNC	11/15		24	3-6	0-1	2-2	2-1	3	0	3	0	0	2	8
	IU-South Bend	11/19		21	0-5	0-2	0-0	0-2	2	2	1	0	0	1	0
	at #2/2 MSU	11/22		9	0-1	0-1	0-0	0-2	2	1	2	1	0	0	0
	at Ga. Southern	11/27	*	14	1-2	0-1	0-0	0-1	1	0	2	1	0	1	2
	vs. Troy	11/28	*	23	3-5	3-5	2-2	0-0	0	1	2	2	0	0	11
	vs. ArkFort Smith	11/29	*	25	1-3	0-2	0-1	0-3	3	2	7	0	0	2	2
	at #23/20 Butler	12/5	*	19	1-2	1-1	0-0	0-1	1	4	0	1	1	0	3
	at #5/5 Purdue	12/9	*	17	3-5	0-1	3-5	1-2	3	1	2	0	0	0	9
	Toledo	12/12		19	2-5	0-1	1-1	1-2	3	2	2	0	0	1	5
"	Concordia (Wis.)	12/19		15	0-0	0-0	0-0	1-0	1	3	4	1	0	2	0
	at IPFW	12/22		20	1-2	0-1	0-0	0-2	2	4	1	0	0	1	2
	at Akron	12/27		14	1-2	1-1	4-4	0-1	1	0	1	0	0	1	7
	Milwaukee	12/31		26	4-5	2-3	0-0	1-1	2	3	2	2	1	2	10
	Green Bay	1/2		14	0-4	0-3	0-0	0-0	0	2	2	0	0	0	0
	at Detroit	1/8		26	2-6	1-3	0-0	0-2	2	2	4	0	0	2	5
	at Wright St.	1/10		26	1-6	1-4	0-0	0-3	3	2	3	6	0	0	3
	Youngstown St.	1/14		7	0-2	0-1	0-0	0-0	0	1	0	0	1	0	0
is	Cleveland St.	1/16		8	0-0	0-0	0-2	0-1	1	0	2	0	0	0	0
	at UIC	1/21		8	0-2	0-2	0-1	0-0	0	0	1	0	0	0	0
	at Loyola	1/23		21	2-4	1-3	0-0	0-0	0	1	1	2	0	1	5
ıg	at Milwaukee	1/29		22	3-6	1-3	2-4	2-2	4	3	3	1	1	0	9
В	at Green Bay	1/31		24	4-4	1-1	2-4	0-2	2	3	4	0	1	0	11
ır	2009-2010		23-5	422	32-78	12-41	18-29	10-28	38	41	51	18	5	17	94
	Pct./Per Game			18.3	.410	.293	.621		1.7		2.2				4.1

| Season Highs | Points | 11, twice (M.R. 1/31/10) | Rebounds | 4, at Milwaukee (1/29/10) | Assists | 7, vs. Ark.-Fort Smith (11/29/09) | FG Made | 4, twice (M.R. 1/31/10) | 3Pt Made | 3, vs. Troy (11/28/09) | FT Made | 4, at Akron (12/27/09) |



#32 BRANDON WOOD

Guard * Jr./So. * 6'2" Kokomo, Ind./Kokomo [Highland C.C./Southern III.]

- Transfer has started 22 of 23 games this year
- Leads Horizon League and team with 18.6 points/game
- Scored in double figures 21 times and surpassed 20 points on ten occasions
- Has paced Valpo in the scoring column in 13 games
- Hit season-best 11 free throws last time out at Green Bay while scoring 26 points in win
- Scored 20 points while also matching career best with six assists and grabbing six rebounds 1/14 in win over YSU
- Set a new Crusader D-I record with 39 points 11/27 at Georgia Southern, going 13-of-18 from the floor and 10-of-12 from the foul line
- Posted 30 points, including six 3-pointers, 11/15 at #6/4 North Carolina

Opponent	Date	GS	Min	FG-FGA	3FG-FGA	FT-FTA	O-D	REB	PF	Α	ТО	Blk	Stl	Pts
at Ball St.	11/13		30	9-23	3-6	4-4	4-1	5	3	2	3	0	1	25
at #6/4 UNC	11/15		34	12-19	6-10	0-1	0-1	1	4	ō	2	1	2	30
IU-South Bend	11/19		23	4-10	0-3	4-6	1-2	3	1	0	2	0	0	12
at #2/2 MSU	11/22		31	7-18	1-6	9-10	0-2	2	1	Õ	3	Õ	2	24
at Ga. Southern	11/27		36	13-18	3-7	10-12	1-8	9	0	3	4	0	3	39
vs. Troy	11/28		29	6-14	4-9	3-4	2-2	4	2	Ō	1	Ō	Ō	19
vs. ArkFort Smith	11/29	*	34	5-8	0-2	2-4	1-6	7	2	3	1	0	2	12
at #23/20 Butler	12/5	*	27	2-6	1-3	2-2	0-1	1	5	2	3	0	0	7
at #5/5 Purdue	12/9		32	6-14	3-4	6-6	2-7	9	2	1	4	1	0	21
Toledo	12/12	*	28	5-10	1-3	2-4	0-5	5	2	6	3	0	1	13
Concordia (Wis.)	12/19	*	27	8-13	1-3	4-5	1-5	6	0	6	4	0	0	21
at IPFW	12/22		31	9-16	4-7	1-4	2-4	6	3	1	3	0	1	23
at Akron	12/27		33	7-17	3-8	1-2	1-4	5	2	0	3	0	1	18
Milwaukee	12/31		37	6-15	4-7	6-6	0-5	5	0	2	3	0	2	22
Green Bay	1/2	*	36	6-14	2-3	4-4	0-8	8	3	1	4	0	2	18
at Detroit	1/8	*	27	6-10	1-1	0-1	0-2	2	5	3	6	0	2	13
at Wright St.	1/10	*	34	2-8	0-0	2-2	1-4	5	1	5	1	0	0	6
Youngstown St.	1/14	*	35	6-13	2-4	6-6	2-4	6	3	6	4	0	0	20
Cleveland St.	1/16	*	34	6-12	2-5	3-4	0-4	4	1	2	0	0	0	17
at UIC	1/21	*	32	5-17	1-5	5-6	0-2	2	1	0	2	0	1	16
at Loyola	1/23	*	25	5-11	0-2	4-4	3-3	6	1	4	1	1	0	14
at Milwaukee	1/29	*	33	4-13	0-3	4-4	2-6	8	2	6	3	0	1	12
at Green Bay	1/31	*	32	7-13	1-4	11-13	0-4	4	3	2	2	1	2	26
2009-2010 Pct./Per Game		23-22	720 31.3	146-312 .468	43-105 .410	93-114 .816	23-90	113 4.9	47	55 2.4	62	4	23	428 18.6

Season Highs

 Points
 39, at Georgia Southern (11/27/09)

 Rebounds
 9, twice (M.R. 12/9/09)

 Assists
 6, four times (M.R. 12/9/10)

 FG Made
 13, at Georgia Southern (11/27/09)

 3Pt Made
 6, at North Carolina (11/17/09)

 FT Made
 11, at Green Bay (1/31/10)

Career Highs (at Valpo)

 Points
 39, at Georgia Southern (11/27/09)


 Rebounds
 9, twice (M.R. 12/9/09)

 Assists
 6, four times (M.R. 1/29/10)

 FG Made
 13, at Georgia Southern (11/27/09)

 3Pt Made
 6, at North Carolina (11/15/09)

 FT Made
 11, at Green Bay (1/31/10)



Wright State at Valparaiso Thursday, February 4, 2010 - 7:05 p.m.

Men's Basketball Contact: Aaron Leavitt
Aaron.Leavitt@valpo.edu
219.464.6953 (phone) * 219.464.5762 (fax)
1009 Union Street * Valparaiso, IN * 46383
www.valpoathletics.com



#45 RYAN BROEKHOFF

Guard * Freshman * 6'6" Frankston, Victoria, Australia/ Australian Institute of Sport

- Has played in all 23 games this season, starting six times
- Has scored in double figures five times this year
- Ranks fifth in Horizon League in 3-pt pct. (.426)
- Connected on career-best six 3-pointers 1/23 at Loyola, pacing Crusaders with 20 points
- Set a new season-high 1/21 at UIC with nine rebounds in 17 minutes off the bench
- Put together best all-around game of season 1/16 in win over CSU, going for 13 points, eight rebounds, three assists and three blocked shots
- Connected on four trifectas en route to career-high 17 points and eight rebounds against Concordia 12/19
- Scored 14 points, including three triples, at Georgia Southern 11/27

							T								
	Opponent	Date	GS	Min	FG-FGA	3FG-FGA	FT-FTA	O-D	REB	PF	Α	ТО	Blk	Stl	Pts
	at Ball St.	11/13		9	1-4	1-3	0-0	0-0	0	1	0	0	1	1	3
	at #6/4 UNC	11/15		11	2-2	1-1	2-2	0-1	1	0	1	1	0	1	7
	IU-South Bend	11/19	*	12	0-1	0-1	0-0	0-2	2	0	2	2	0	0	0
	at #2/2 MSU	11/22		16	1-4	1-4	0-0	0-1	1	1	1	0	0	1	3
	at Ga. Southern	11/27	*	25	5-7	3-5	1-2	1-4	5	2	2	0	0	0	14
	vs. Troy	11/28	*	13	1-4	0-1	0-0	2-0	2	1	1	0	0	0	2
	vs. ArkFort Smith	11/29	*	6	1-5	0-1	0-0	1-0	1	0	1	0	0	0	2
	at #23/20 Butler	12/5	*	14	1-3	0-1	0-0	1-1	2	4	0	1	0	1	2
	at #5/5 Purdue	12/9	*	10	2-5	1-4	0-0	1-1	2	1	0	1	0	0	5
.	Toledo	12/12		8	3-4	3-4	0-0	0-2	2	2	0	1	0	0	9
'	Concordia (Wis.)			17	6-12	4-7	1-2	3-5	8	2	1	1	1	0	17
	at IPFW	12/22		20	1-3	0-2	5-6	1-1	2	1	4	0	1	2	7
/	at Akron	12/27		17	2-3	1-1	0-0	1-0	1	1	1	1	0	0	5
	Milwaukee	12/31		7	1-2	1-1	0-0	0-0	0	0	0	1	1	1	3
u	Green Bay	1/2		9	0-3	0-3	0-0	0-3	3	1	0	0	0	0	0
	at Detroit	1/8		6	0-1	0-1	0-0	1-1	2	1	0	0	0	0	0
	at Wright St.	1/10		15	2-4	1-3	0-0	1-1	2	0	1	0	0	0	5
	Youngstown St.	1/14		15	1-2	1-2	0-0	2-3	5	1	1	1	0	0	3
	Cleveland St.	1/16		23	6-8	1-3	0-0	2-6	8	2	3	4	3	1	13
	at UIC	1/21		17	0-4	0-3	4-4	4-5	9	2	0	1	0	1	4
	at Loyola	1/23		18	6-9	6-8	2-2	0-3	3	1	0	0	0	2	20
	at Milwaukee	1/29		20	3-7	2-6	0-1	2-3	5	3	1	1	2	0	8
t	at Green Bay	1/31		25	2-5	2-3	4-5	1-3	4	4	3	1	2	0	10
	2009-2010		23-6	333	47-102	29-68	19-24	24-46	70	31	23	17	11	11	142
	Pct./Per Game		25-0	14.5	.461	.426	.792	240	3.0	31	1.0	-17	- ' '	- ' '	6.2
-															

	Season Highs
Points	20, at Loyola (1/23/10)
Rebounds	9, at UIC (1/21/10)
Assists	4, at IPFW (12/22/09)
FG Made	6, three times (M.R. 1/23/10)
Pt Made	6, at Loyola (1/23/10)
FT Made	5, at IPFW (12/22/09)

	Career Highs
Points	20, at Loyola (1/23/10)
Rebounds	9, at UIC (1/21/10)
Assists	4, at IPFW (12/22/09)
FG Made	6, three times (M.R. 1/23/10)
3Pt Made	6, at Loyola (1/23/10)
FT Made	5, at IPFW (12/22/09)

#42



#33 CHRIS HALVORSEN

Forward * Freshman * 6'8"
St. Paul, Minn./
Henry Sibley

- Has appeared in eight games this year for the Crusaders
- Connected on both shot attempts for four points against Toledo 12/12
- Has registered a pair of rebounds on three occasions, most recently in win over Concordia 12/19
- Handed out two assists twice this year



MILOS MILOSEVIC

Forward * Sophomore * 6'7"
Bar, Montenegro/Oakmont (Calif.) H.S.
[Yuba College]

- Has seen action in 13 games during first year in Crusader uniform
- Connected on only shot attempt in three minutes 1/8 at Detroit
- Broken into the scoring column five times, including four points 11/28 vs. Troy in a career-high 13 minutes
- Also pulled down three rebounds against the Trojans
- Registered a pair of assists in win over IU-South Bend 11/19

	Season Highs
Points	4, Toledo (12/12/09)
Rebounds	2, three times (M.R. 12/19/09)
Assists	2, twice (M.R. 12/19/09)
FG Made	2 Toledo (12/12/09)

3Pt Made

FT Made

None 1, three times (M.R. 12/27/09)
 Career Highs

 Points
 4, Toledo (12/12/09)

 Rebounds
 2, three times (M.R. 12/19/09)

 Assists
 2, twice (M.R. 12/19/09)


 FG Made
 2, Toledo (12/12/09)

 3Pt Made
 None

 FT Made
 1, three times (M.R. 12/27/09)

	Season Highs
Points	4, vs. Troy (11/28/09)
Rebounds	3, vs. Troy (11/28/09)
Assists	2, IUSB (11/19/09)
FG Made	2, vs. Troy (11/28/09)
3Pt Made	None
ET Made 1	at Coorgia Southour (11/27/00)

Car	eer Highs (at Valpo)
Points	4, vs. Troy (11/28/09)
Rebounds	3, vs. Troy (11/28/09)
Assists	2, IUSB (11/19/09)
FG Made	2, vs. Troy (11/28/09)
3Pt Made	None
FT Made	1, at Georgia Southern (11/27/09)



Wright State at Valparaiso Thursday, February 4, 2010 - 7:05 p.m.

> Men's Baskethall Contact: Aaron Leavitt Aaron.Leavitt@yalpo.edu 219.464.6953 (phone) * 219.464.5762 (fax) 1009 Union Street * Valparaiso, IN * 46383 www.valpoathletics.com



#3 **HRVOJE VUCIC**

Center * Freshman * 7'1" Split, Croatia/ **Faust Vrancic**

- Has not played in a game this season in anticipation of using year as a redshirt season.
- Played basketball in Croatia for Cibona Zagreb, playing for squad in Nike International Junior Tournament each of the last two years
- Averaged 7.8 points and 4.0 rebounds per game in the 2008 tournament, including a 21-point, eightrebound effort in win over Eldo Caserta



#11 **NICK SHELTON**

Guard * Sophomore * 5'11" Frankenmuth, Mich./ **Frankenmuth**

- Walk-on has made eight appearances this year for Valpo
- Scored first career field goal at #2/2 Michigan State 11/22
- Handed out first career assist in win over Toledo
- Came up with an offensive rebound and a steal 12/19 against Concordia



#15 **ERIK BUGGS**

Guard * Sophomore * 5'10" Memphis, Tenn./ Mitchell

- Appeared in six of season's first seven games, making one start, before announcing intention to sit out remainder of season in anticipation of applying for Medical Hardship Waiver due to injury
- Started win over Arkansas-Fort Smith 11/29, registering three points, three rebounds and three as-
- Handed out season-best four assists vs. Troy 11/
- Scored season-high five points against IU-South Bend 11/19

Season Highs 2, at Michigan St. (11/22/09) Points Rebounds 1, Concordia (12/19/09 Assists 1, Toledo (12/12/09 FG Made 1, at Michigan St. (11/22/09 3Pt Made FT Made

Career Highs Points

2, twice (M.R. 11/22/09) Rebounds 1, six times (M.R. 12/19/09) 1, Toledo (12/12/09 Assists FG Made 1, at Michigan St. (11/22/09 3Pt Made FT Made 2, Detroit (1/8/09

Season Highs 5, IUSB (11/19/09) Points 3, vs. Ark.-Fort Smith (11/29/09) Rebounds 4, vs. Troy (11/28/09) 1, three times (M.R. 11/29/09) Assists FG Made 1, vs. Ark.-Fort Smith (11/29/09 3Pt Made 3, IUSB (11/19/09) FT Made

Career Highs Points 16, vs. San Diego (11/21/08) 7, Milwaukee (1/22/09) 8, at UCF (12/22/08) Rebounds Assists FG Made 6, three times (M.R. 1/22/09 3, vs. San Diego (11/21/08 4, UCF (11/18/08 3Pt Made FT Made

2009-2010 Valparaiso Men's Basketball Valparaiso Combined Team Statistics (as of Feb 03, 2010) All games

RECORD:	OVERALL	HOME	AWAY	NEUTRAL
ALL GAMES	11-12	6-1	4-10	1-1
CONFERENCE	6-5	3-1	3-4	0-0
NON-CONFERENCE	5-7	3-0	1-6	1-1

					Total		3-Poir	nt	F-Throw		Rebounds		Rebounds									
##	Player	gp-gs	min	avg	fg-fga	fg%	3fg-fga	3fg%	ft-fta	ft%	off	def	tot	avg	pf	dq	а	to	blk	stl	pts	avg
32	WOOD, Brandon	23-22	720	31.3	146-312	.468	43-105	.410	93-114	.816	23	90	113	4.9	47	2	55	62	4	23	428	18.6
04	JOHNSON, Cory	23-23	676	29.4	132-229	.576	14-23	.609	83-125	.664	57	86	143	6.2	59	2	34	58	17	26	361	15.7
10	McPHERSON, Brando	23-17	625	27.2	86-188	.457	42-92	.457	44-53	.830	6	38	44	1.9	60	2	63	42	2	16	258	11.2
14	LITTLE, Howard	23-12	526	22.9	56-119	.471	7-35	.200	23-43	.535	39	59	98	4.3	59	4	36	27	4	31	142	6.2
45	BROEKHOFF, Ryan	23-6	333	14.5	47-102	.461	29-68	.426	19-24	.792	24	46	70	3.0	31	0	23	17	11	11	142	6.2
01	ROGERS, Michael	23-13	455	19.8	46-110	.418	22-57	.386	12-18	.667	21	35	56	2.4	36	0	18	29	4	13	126	5.5
23	KENNEY, Matt	23-5	422	18.3	32-78	.410	12-41	.293	18-29	.621	10	28	38	1.7	41	0	51	18	5	17	94	4.1
20	KURTH, Tommy	22-15	433	19.7	13-40	.325	10-32	.313	8-15	.533	2	39	41	1.9	33	0	39	23	1	18	44	2.0
15	BUGGS, Erik	6-1	80	13.3	3-5	.600	1-3	.333	3-4	.750	0	7	7	1.2	15	2	13	10	0	4	10	1.7
05	WITT, Cameron	21-1	199	9.5	15-42	.357	0-1	.000	4-6	.667	11	23	34	1.6	48	2	9	19	5	1	34	1.6
33	HALVORSEN, Chris	9-0	40	4.4	3-4	.750	0-0	.000	3-7	.429	1	5	6	0.7	4	0	5	4	0	1	9	1.0
42	MILOSEVIC, Milos	13-0	77	5.9	6-14	.429	0-1	.000	1-2	.500	2	10	12	0.9	16	0	3	5	1	1	13	1.0
11	SHELTON, Nick	8-0	14	1.8	1-2	.500	0-0	.000	0-1	.000	1	0	1	0.1	0	0	1	3	0	1	2	0.3
	Team										38	38	76		1			5				
	Total	23	4600		586-1245	.471	180-458	.393	311-441	.705	235	504	739	32.1	450	14	350	322	54	163	1663	72.3
	Opponents	23	4600		560-1246	.449	162-445	.364	389-564	.690	272	489	761	33.1	397	-	308	312	83	155	1673	72.7

TEAM STATISTICS	VALPO	OPP		Date	Opponent
SCORING	1663	1673		11/13/09	at Ball State
Points per game	72.3	72.7		11/15/09	at #6/4 North Carolina
Scoring margin	-0.4	-		11/19/09	IU-SOUTH BEND
FIELD GOALS-ATT	586-1245	560-1246	!	11/22/09	at #2/2 Michigan State
Field goal pct	.471	.449	!	11/27/09	at Georgia Southern
3 POINT FG-ATT	180-458	162-445	!	11/28/09	vs Trov
3-point FG pct	.393	.364	!	11/29/09	vs Arkansas-Fort Smith
3-pt FG made per game	7.8	7.0	*	12/05/09	at #23/20 Butler
FREE THROWS-ATT	311-441	389-564		12/09/09	at #5/5 Purdue
Free throw pct	.705	.690		12/12/09	TOLEDO
F-Throws made per game	13.5	16.9		12/19/09	CONCORDIA (WIS.)
REBOUNDS	739	761		12/22/09	at IPFW
Rebounds per game	32.1	33.1		12/27/09	at Akron
Rebounding margin	-1.0	-	*	12/31/09	MILWAUKEE
ASSISTS	350	308	*	01/02/10	GREEN BAY
Assists per game	15.2	13.4	*	01/08/10	at Detroit
TURNOVERS	322	312	*	01/10/10	at Wright State
Turnovers per game	14.0	13.6	*	01/14/10	YOUNGSTOWN STATE
Turnover margin	-0.4	-	*	01/16/10	CLEVELAND STATE
Assist/turnover ratio	1.1	1.0	*	01/21/10	at UIC
STEALS	163	155	*	01/23/10	at Loyola
Steals per game	7.1	6.7	*	01/29/10	at Milwaukee
BLOCKS	54	83	*	01/31/10	at Green Bay
Blocks per game	2.3	3.6			
ATTENDANCE	18185	84789	! =	Legends Cl	assic (Host sites/Statesboro
Home games-Avg/Game	7-2598	14-5973		: Conference	
Neutral site-Avg/Game	-	2-581		2 2	- g-····-

	11/20/00	Vo / tittarioao i ort oriitii	**	00 7 7	JU-T	
*	12/05/09	at #23/20 Butler	L	67-84	6125	
	12/09/09	at #5/5 Purdue	L	62-86	14034	
	12/12/09	TOLEDO	W	81-49	3278	
	12/19/09	CONCORDIA (WIS.)	W	83-57	2423	
	12/22/09	at IPFW	L	72-75	1891	
	12/27/09	at Akron	L	57-77	2825	
*	12/31/09	MILWAUKEE	W	55-54	2388	
*	01/02/10	GREEN BAY	L	58-64	2762	
*	01/08/10	at Detroit	L	67-77	2277	
*	01/10/10	at Wright State	L	57-59	4526	
*	01/14/10	YOUNGSTOWN STATE	W	70-66	2489	
*	01/16/10	CLEVELAND STATE	W	78-71	2377	
*	01/21/10	at UIC	W	64-58	3475	
*	01/23/10	at Loyola	W	86-67	3725	
*	01/29/10	at Milwaukee	L	82-85	3127	
*	01/31/10	at Green Bay	W	84-79	4081	
	= Legends Cla = Conference	assic (Host sites/Statesboro, Ga.) game				

Score

78-88

77-88

78-56

60-90

97-89

64-80

86-74

L

L

W

L

W

L

W

Att.

4175

17020

2468

14759

1587

598

564

Score by Periods 1st 2nd Totals Valparaiso 786 877 1663 Opponents 775 898 1673

2009-2010 Valparaiso Men's Basketball Valparaiso Combined Team Statistics (as of Feb 03, 2010) Conference games

RECORD:	OVERALL	HOME	AWAY	NEUTRAL
ALL GAMES	6-5	3-1	3-4	0-0
CONFERENCE	6-5	3-1	3-4	0-0
NON-CONFERENCE	0-0	0-0	0-0	0-0

					Total		3-Poi	3-Point F-Throw			Rebounds											
##	Player	gp-gs	min	avg	fg-fga	fg%	3fg-fga	3fg%	ft-fta	ft%	off	def	tot	avg	pf	dq	а	to	blk	stl	pts	avg
32	WOOD, Brandon	11-11	352	32.0	55-132	.417	14-37	.378	47-52	.904	8	43	51	4.6	25	2	33	29	2	10	171	15.5
04	JOHNSON, Cory	11-11	340	30.9	58-101	.574	14-19	.737	41-57	.719	22	43	65	5.9	31	1	20	30	8	8	171	15.5
10	McPHERSON, Brando	11-8	299	27.2	42-87	.483	17-37	.459	15-19	.789	4	17	21	1.9	25	1	32	20	1	10	116	10.5
14	LITTLE, Howard	11-3	241	21.9	32-57	.561	2-15	.133	14-26	.538	21	26	47	4.3	27	2	17	10	1	13	80	7.3
45	BROEKHOFF, Ryan	11-1	169	15.4	22-48	.458	14-34	.412	10-12	.833	14	29	43	3.9	19	0	9	10	8	6	68	6.2
01	ROGERS, Michael	11-10	266	24.2	25-61	.410	13-30	.433	3-6	.500	11	18	29	2.6	22	0	7	15	3	4	66	6.0
23	KENNEY, Matt	11-1	201	18.3	17-41	.415	8-24	.333	4-11	.364	3	12	15	1.4	21	0	22	12	5	5	46	4.2
20	KURTH, Tommy	11-10	231	21.0	8-22	.364	6-17	.353	6-9	.667	1	21	22	2.0	16	0	22	14	0	5	28	2.5
05	WITT, Cameron	9-0	83	9.2	8-16	.500	0-0	.000	4-6	.667	9	11	20	2.2	12	0	0	6	3	0	20	2.2
42	MILOSEVIC, Milos	4-0	15	3.8	1-3	.333	0-0	.000	0-0	.000	1	2	3	0.8	3	0	0	3	0	0	2	0.5
33	HALVORSEN, Chris	1-0	2	2.0	0-0	.000	0-0	.000	0-0	.000	0	0	0	0.0	0	0	0	0	0	1	0	0.0
11	SHELTON, Nick	1-0	1	1.0	0-1	.000	0-0	.000	0-0	.000	0	0	0	0.0	0	0	0	0	0	0	0	0.0
	Team										19	19	38					1				
	Total	11	2200		268-569	.471	88-213	.413	144-198	.727	113	241	354	32.2	201	6	162	150	31	62	768	69.8
	Opponents	11	2200		248-586	.423	84-244	.344	184-257	.716	138	215	353	32.1	181	-	135	132	38	75	764	69.5

TEAM STATISTICS	VALPO	OPP
SCORING	768	764
Points per game	69.8	69.5
Scoring margin	+0.4	-
FIELD GOALS-ATT	268-569	248-586
Field goal pct	.471	.423
3 POINT FG-ATT	88-213	84-244
3-point FG pct	.413	.344
3-pt FG made per game	8.0	7.6
FREE THROWS-ATT	144-198	184-257
Free throw pct	.727	.716
F-Throws made per game	13.1	16.7
REBOUNDS	354	353
Rebounds per game	32.2	32.1
Rebounding margin	+0.1	-
ASSISTS	162	135
Assists per game	14.7	12.3
TURNOVERS	150	132
Turnovers per game	13.6	12.0
Turnover margin	-1.6	-
Assist/turnover ratio	1.1	1.0
STEALS	62	75
Steals per game	5.6	6.8
BLOCKS	31	38
Blocks per game	2.8	3.5
ATTENDANCE	10016	27336
Home games-Avg/Game	4-2504	7-3905
Neutral site-Avg/Game	-	0-0

Score by Periods	1st	2nd	Totals
Valparaiso	374	394	768
Opponents	339	425	764

	Date	Opponent		Score	Att.
*	12/05/09	at #23/20 Butler	L	67-84	6125
*	12/31/09	MILWAUKEE	W	55-54	2388
*	01/02/10	GREEN BAY	L	58-64	2762
*	01/08/10	at Detroit	L	67-77	2277
*	01/10/10	at Wright State	L	57-59	4526
*	01/14/10	YOUNGSTOWN STATE	W	70-66	2489
*	01/16/10	CLEVELAND STATE	W	78-71	2377
*	01/21/10	at UIC	W	64-58	3475
*	01/23/10	at Loyola	W	86-67	3725
*	01/29/10	at Milwaukee	L	82-85	3127
*	01/31/10	at Green Bay	W	84-79	4081

^{! =} Legends Classic (Host sites/Statesboro, Ga.)
* = Conference game

Official Basketball Box Score -- Game Totals -- Final Statistics Valparaiso vs Green Bay 01/31/10 1 p.m. at Resch Center (Green Bay, Wis.)

Valparaiso 84 • 11-12, 6-5 HL

			Total	3-Ptr		Re	boun	ds į							
##	Player		FG-FGA	FG-FGA	FT-FTA	Off	Def	Tot	PF	TP	Α	ТО	Blk	Stl	Min
01	ROGERS, Michael	*	0-2	0-2	0-0	0	1	1	1	0	1	0	0	1	15
04	JOHNSON, Cory	*	8-10	3-4	1-2	1	1	2	4	20	3	3	1	0	32
10	McPHERSON, Brandon	*	4-8	2-4	1-1	0	2	2	0	11	6	2	0	0	30
20	KURTH, Tommy	*	2-2	2-2	0-0	0	3	3	3	6	1	2	0	0	22
32	WOOD, Brandon	*	7-13	1-4	11-13	0	4	4	3	26	2	2	1	2	32
05	WITT, Cameron		0-0	0-0	0-0	0	0	0	1	0	0	0	1	0	7
14	LITTLE, Howard		0-2	0-2	0-0	0	1	1	5	0	0	1	0	0	11
23	KENNEY, Matt		4-4	1-1	2-4	0	2	2	3	11	4	0	1	0	24
42	MILOSEVIC, Milos		0-0	0-0	0-0	0	1	1	0	0	0	1	0	0	2
45	BROEKHOFF, Ryan		2-5	2-3	4-5	1	3	4	4	10	3	1	2	0	25
	Team					3	1	4							
	Totals		27-46	11-22	19-25	5	19	24	24	84	20	12	6	3	200

FG % 1st Half: 13-25 52.0% 2nd half: 14-21 66.7% 58.7% Game: 27-46 3FG % 1st Half: 5-12 41.7% 2nd half: 60.0% Game: 11-22 50.0% 6-10 FT % 1st Half: 4-6 66.7% 2nd half: 15-19 78.9% Game: 19-25 76.0%

Deadball Rebounds 2

Deadball Rebounds

1

Green Bay 79 • 15-9, 7-5 HL

		Total	3-Ptr		Re	boun	ds							
##	Player	FG-FGA	FG-FGA	FT-FTA	Off	Def	Tot	PF	TP	Α	TO	Blk	Stl	Min
00	PERINE, Bryquis *	4-11	0-3	11-12	0	5	5	4	19	5	1	0	2	34
10	COTTON, Troy *	7-10	6-9	0-0	0	1	1	4	20	0	0	0	2	34
20	FLETCHER, Rahmon *	2-10	0-4	3-4	2	2	4	3	7	4	3	0	2	32
23	BERRY, Randy *	2-4	0-0	10-10	5	4	9	4	14	0	3	1	0	31
43	SMITH, Matt *	0-2	0-0	0-0	0	0	0	0	0	0	0	0	0	6
05	PEARSON, Rian	2-6	0-0	0-1	2	1	3	1	4	0	2	1	1	15
31	EVANS, Seth	3-4	2-3	5-5	0	1	1	2	13	0	0	0	0	17
34	BARKLEY, Cordero	1-2	0-1	0-0	0	1	1	1	2	1	1	0	1	22
50	NELSON, Pat	0-1	0-0	0-1	1	1	2	1	0	0	0	0	0	9
	Team				3	2	5							
	Totals	21-50	8-20	29-33	13	18	31	20	79	10	10	2	8	200

42.0% FG % 1st Half: 12-25 48.0% 9-25 36.0% Game: 21-50 2nd half: 3FG % 1st Half: 5-11 45.5% 2nd half: 3-9 33.3% Game: 8-20 40.0% FT % 1st Half: 14-16 87.5% 2nd half: 15-17 88.2% Game: 29-33 87.9%

Officials: Brad Gaston, Peter Juzenas, Rick O'Neill Technical fouls: Valparaiso-None. Green Bay-None.

Attendance: 4081

Score by periods	1st	2nd	Total
Valparaiso	35	49	84
Green Bay	43	36	79

In Off 2nd Fast **Points** Paint T/O Chance Break Bench **VALPO** 26 19 2 21 10 GB 14 13 0 19

Last FG - VALPO 2nd-00:44, GB 2nd-01:42. Largest lead - VALPO by 5 2nd-00:23, GB by 11 1st-00:32. Score tied - 5 times. Lead changed - 7 times.

Official Basketball Box Score -- Game Totals -- Final Statistics Valparaiso vs Milwaukee 01/29/10 7 p.m. at Milwaukee, Wis. (U.S. Cellular Arena)

Valparaiso 82 • 10-12, 5-5 HL

		Total	3-Ptr		Re	boun	ds							
##	Player	FG-FGA	FG-FGA	FT-FTA	Off	Def	Tot	PF	TP	Α	TO	Blk	Stl	Min
01	ROGERS, Michael f	2-5	1-4	0-0	0	4	4	3	5	0	0	0	0	20
04	JOHNSON, Cory f	8-11	2-3	3-6	3	4	7	4	21	1	2	1	1	30
10	McPHERSON, Brandon g	5-10	5-7	2-3	0	3	3	5	17	4	1	0	1	29
20	KURTH, Tommy g	0-3	0-3	0-0	0	1	1	0	0	3	0	0	1	11
32	WOOD, Brandon g	4-13	0-3	4-4	2	6	8	2	12	6	3	0	1	33
05	WITT, Cameron	2-3	0-0	1-1	0	1	1	1	5	0	0	0	0	10
14	LITTLE, Howard	2-3	1-2	0-1	1	2	3	4	5	0	0	0	0	25
23	KENNEY, Matt	3-6	1-3	2-4	2	2	4	3	9	3	1	1	0	22
45	BROEKHOFF, Ryan	3-7	2-6	0-1	2	3	5	3	8	1	1	2	0	20
	Team				2	0	2							
·	Totals	29-61	12-31	12-20	12	26	38	25	82	18	8	4	4	200

48.5% FG % 1st Half: 13-28 46.4% 2nd half: 16-33 Game: 29-61 47.5% 3FG % 1st Half: 4-12 33.3% 2nd half: 8-19 42.1% Game: 12-31 38.7% FT % 1st Half: 2-4 62.5% 50.0% 2nd half: 10-16 Game: 12-20 60.0% Deadball Rebounds 4

Milwaukee 85 • 13-9, 5-5 HL

		Total	3-Ptr		Rel	boun	ds							
##	Player	FG-FGA	FG-FGA	FT-FTA	Off	Def	Tot	PF	TP	Α	ТО	Blk	Stl	Min
21	MEIER, Tony f	2-7	1-4	1-2	3	2	5	1	6	3	0	1	1	21
23	HILL, Anthony f	4-8	0-0	0-2	3	4	7	4	8	1	3	0	1	16
55	EAYRS, James f	5-13	3-5	4-4	4	3	7	2	17	1	0	2	1	32
05	FRANKLIN, Ricky g	6-17	5-10	5-6	1	4	5	3	22	5	2	0	0	40
30	AJAMI, Jerard g	1-3	1-3	0-2	0	3	3	5	3	3	2	1	0	36
01	McCALLUM, Ja'Rob	1-3	1-3	2-2	0	3	3	1	5	2	0	0	0	15
15	SOUTER, Patrick	0-0	0-0	0-0	0	0	0	0	0	0	0	0	0	0+
32	BOGA, Lonnie	1-2	0-1	0-0	0	0	0	2	2	0	1	0	1	14
44	HAGGERTY, Ryan	0-0	0-0	0-0	0	0	0	0	0	0	0	0	0	0+
52	AVERKAMP, Jason	4-7	2-3	12-17	4	3	7	2	22	0	1	0	0	26
	Team				3	2	5							
	Totals	24-60	13-29	24-35	18	24	42	20	85	15	9	4	4	200

FG % 1st Half: 14-33 42.4% 37.0% 40.0% 2nd half: 10-27 Game: 24-60 3FG % 1st Half: 9-18 50.0% 2nd half: 4-11 36.4% Game: 13-29 44.8% FT % 1st Half: 5-6 83.3% 2nd half: 19-29 65.5% Game: 24-35 68.6% Deadball Rebounds 3

Officials: Brent Hampton, Zelton Steed, Randy Heimerman Technical fouls: Valparaiso-TEAM. Milwaukee-None.

Attendance: 3127

UWM #30 Jerard Ajami fouled out 4:14 remaining VU #10 Brandon McPherson fouled out 2.4 remaining

Score by periods	1st	2nd	Total
Valparaiso	32	50	82
Milwaukee	42	43	85

Off In 2nd Fast **Points** Paint T/O Chance Bench **Break** VALPO 30 7 4 12 27 UWM 22 12 16 2 29

Last FG - VALPO 2nd-00:27, UWM 2nd-00:02. Largest lead - VALPO by 3 1st-09:16, UWM by 10 1st-01:54. Score tied - 10 times. Lead changed - 8 times.

2009-2010 Valparaiso Men's Basketball Valparaiso Points-Rebounds-Assists (as of Feb 03, 2010) All games

05

10

DNP

0-1-0

10-4-3

26-4-2

11

15

14

04

01

				UI	04	UO	10	- 11	14	19
Opponent	Date	Score		ROGERS,MIC	JOHNSON,CO	WITT,CAMER	MCPHERSON,	SHELTON,NI	LITTLE,HOW	BUGGS,ERIK
at Ball State	11/13/09	78-88	L	6-2-1	21-9-0	0-1-1	11-3-6	DNP	10-3-0	0-0-1
at #6/4 North Carolina	11/15/09	77-88	L	0-1-2	7-5-4	0-1-4	20-2-0	DNP	2-4-0	0-0-0
IU-SOUTH BEND	11/19/09	78-56	W	4-6-0	16-12-1	0-0-0	25-1-2	0-0-0	11-4-2	5-2-3
at #2/2 Michigan State	11/22/09	60-90	L	4-4-1	16-2-1	0-0-0	9-2-3	2-0-0	2-6-3	DNP
at Georgia Southern	11/27/09	97-89	W	7-1-0	14-5-2	2-1-1	10-3-6	DNP	6-4-4	0-0-2
vs Troy	11/28/09	64-80	L	0-0-0	11-8-0	6-3-2	6-1-3	0-0-0	2-2-0	2-2-4
vs Arkansas-Fort Smith	11/29/09	86-74	W	9-1-1	26-9-2	2-0-0	18-2-4	DNP	10-5-3	3-3-3
at #23/20 Butler	12/05/09	67-84	L	12-2-2	17-5-2	DNP	6-2-3	DNP	14-2-3	DNP
at #5/5 Purdue	12/09/09	62-86	L	7-2-1	11-4-2	0-2-0	4-0-1	0-0-0	1-3-0	DNP
TOLEDO	12/12/09	81-49	W	9-3-1	15-9-1	2-2-1	15-1-3	0-0-1	5-3-0	DNP
CONCORDIA (WIS.)	12/19/09	83-57	W	11-5-3	20-5-1	2-2-0	8-5-1	0-1-0	2-6-5	DNP
at IPFW	12/22/09	72-75	L	2-1-0	22-8-0	0-1-0	8-1-2	DNP	5-7-0	DNP
at Akron	12/27/09	57-77	L	1-1-1	11-2-0	0-1-0	8-2-0	0-0-0	6-4-2	DNP
MILWAUKEE	12/31/09	55-54	W	8-2-1	5-5-0	2-5-0	3-0-3	DNP	2-4-0	DNP
GREEN BAY	01/02/10	58-64	L	3-1-1	14-3-0	4-4-0	7-1-4	DNP	10-5-1	DNP
at Detroit	01/08/10	67-77	L	5-3-1	31-5-2	DNP	2-0-1	DNP	6-7-2	DNP
at Wright State	01/10/10	57-59	L	12-1-0	17-9-1	0-1-0	7-1-1	DNP	2-3-1	DNP
YOUNGSTOWN STATE	01/14/10	70-66	W	4-6-0	10-6-2	2-1-0	22-3-2	DNP	6-1-0	DNP
CLEVELAND STATE	01/16/10	78-71	W	1-3-1	15-7-0	2-2-0	21-0-2	DNP	6-3-5	DNP
at UIC	01/21/10	64-58	W	11-4-0	9-12-4	0-0-0	10-5-2	DNP	14-4-2	DNP
at Loyola	01/23/10	86-67	W	5-2-0	12-4-5	5-6-0	10-4-4	0-0-0	15-14-3	DNP
at Milwaukee	01/29/10	82-85	L	5-4-0	21-7-1	5-1-0	17-3-4	DNP	5-3-0	DNP
at Green Bay	01/31/10		w	0-1-1	20-2-3	0-0-0	11-2-6	DNP	0-1-0	DNP
,				•						
				20	23	32	33	42	45	
Opponent	Date	Score		KURTH,TOMM	KENNEY,MAT	WOOD,BRAND	HALVORSEN,	MILOSEVIC,	BROEKHOFF,	
at Ball State	11/13/09	78-88	L	0-1-5	2-2-2	25-5-2	0-0-0	DNP	3-0-0	
at #6/4 North Carolina	11/15/09	77-88	L	3-0-0	8-3-3	30-1-0	DNP	0-0-0	7-1-1	
IU-SOUTH BEND	11/19/09	78-56	W	3-1-0	0-2-1	12-3-0	2-0-0	0-1-2	0-2-2	
at #2/2 Michigan State	11/22/09	60-90	L	0-1-1	0-2-2	24-2-0	0-2-0	0-1-0	3-1-1	
at Georgia Southern	11/27/09	97-89	W	0-0-0	2-1-2	39-9-3	DNP	3-2-1	14-5-2	
vs Troy	11/28/09	64-80	L	0-2-2	11-0-2	19-4-0	1-0-2	4-3-0	2-2-1	
vs Arkansas-Fort Smith	11/29/09	86-74	W	DNP	2-3-7	12-7-3	DNP	2-1-0	2-1-1	
at #23/20 Butler	12/05/09	67-84	L	6-1-2	3-1-0	7-1-2	0-0-0	0-2-0	2-2-0	
at #5/5 Purdue	12/09/09	62-86	L	3-0-2	9-3-2	21-9-1	1-2-0	0-0-0	5-2-0	
TOLEDO	12/12/09	81-49	W	4-4-2	5-3-2	13-5-6	4-0-1	0-1-0	9-2-0	
CONCORDIA (WIS.)	12/19/09		W	0-3-4	0-1-4	21-6-6	0-2-2	2-0-0	17-8-1	
at IPFW	12/22/09		L	3-6-1	2-2-1	23-6-1	DNP	DNP	7-2-4	
at Akron	12/27/09	57-77	L	0-1-0	7-1-1	18-5-0	1-0-0	DNP	5-1-1	
MILWAUKEE	12/31/09	55-54		0-2-2	10-2-2	22-5-2	DNP	DNP	3-0-0	
GREEN BAY	01/02/10	58-64	L	2-1-1	0-0-2	18-8-1	DNP	DNP	0-3-0	
at Detroit	01/08/10	67-77	L	3-4-1	5-2-4	13-2-3	DNP	2-0-0	0-2-0	
at Wright State	01/10/10	57-59	L	5-2-3	3-3-3	6-5-5	DNP	DNP	5-2-1	
YOUNGSTOWN STATE	01/14/10		W	3-3-1	0-0-0	20-6-6	DNP	DNP	3-5-1	
CLEVELAND STATE	01/16/10	78-71	W	3-3-5	0-1-2	17-4-2	DNP	DNP	13-8-3	
at UIC						1/-4-/				
	01/21/10	64-58	W	0-1-1	0-0-1	16-2-0	DNP	DNP	4-9-0	
at Loyola at Milwaukee		64-58								

at Green Bay

01/31/10

6-3-1

84-79 w

11-2-4